

# Urban/Class AA, A, B, and C Report

A Comparative Report of Health Risk Behaviors

Youth Risk Behavior Survey Program Health Enhancement and Safety Division September 2019



#### Montana Youth Risk Behavior Survey +

The Montana Youth Risk Behavior Survey (YRBS) is administered by the Montana Office of Public Instruction every two years to students in grades 7 through 12. The survey is conducted by the U.S. Centers for Disease Control and Prevention (CDC) through a cooperative agreement with the Montana Office of Public Instruction. The purpose of the survey is to help monitor the prevalence of behaviors that not only influence youth health, but also put youth at risk for the most significant health and social problems that can occur during adolescence. While all schools in Montana can voluntarily participate in the survey, approximately 50 high schools are randomly selected by the CDC to provide the Montana YRBS results.

The 2019 YRBS was conducted in February 2019. Schools administering the survey were provided with detailed written instructions on conducting a random survey in their schools. To encourage accurate responses to sensitive questions, a strict protocol was implemented to protect the privacy and confidentiality of all participating students. The questionnaire was designed without skip patterns to ensure survey completion by students in a similar period of time.

#### Survey Validity, Limitations and Results +----

For the purpose of this report, high school students in Class AA public schools, and Class A or B non-public schools within these cities, are defined as 'Urban/AA'; all other Montana schools with a classification of Class A, B or C are represented as titled. Classification percentages may not *average* the Montana YRBS results due to over- or under-sampling procedures conducted by the school, and the edit criteria and filtering of responses placed upon the statewide dataset by the CDC.

The results are presented in the following two formats:

- Point of Interest graphs (pages 3-26)
- Frequency Distribution tables (pages 27-48)

### Point of Interest Graphs

[Percentage of Students]

#### UNINTENTIONAL INJURIES AND VIOLENCE

NEVER OR RARELY WORE A SEAT BELT WHEN RIDING IN A VEHICLE



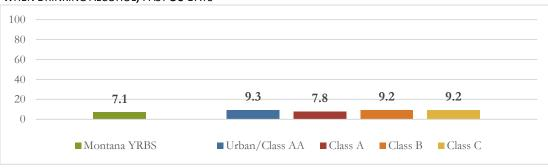
#### NEVER OR RARELY WEAR A SEAT BELT WHEN DRIVING A VEHICLE [AMONG STUDENTS WHO DRIVE]



#### Rode with a driver who had been drinking alcohol, past 30 days







#### TEXTED OR E-MAILED WHILE DRIVING, PAST **30** DAYS



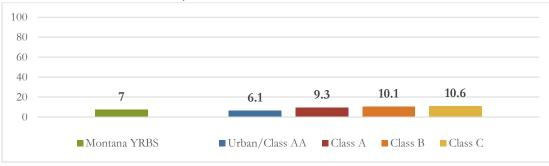


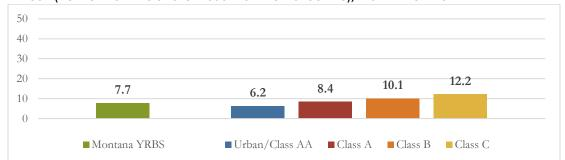


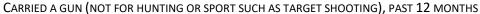
#### CARRIED A WEAPON SUCH AS A GUN, KNIFE, OR CLUB, PAST 30 DAYS



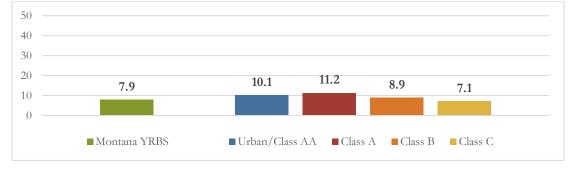
#### CARRIED A WEAPON ON SCHOOL PROPERTY, PAST 30 DAYS



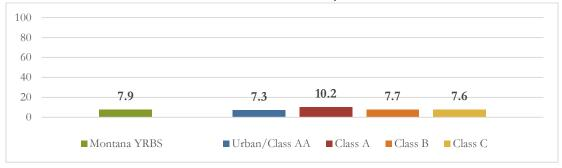




#### DID NOT GO TO SCHOOL BECAUSE THEY FELT UNSAFE AT SCHOOL OR ON THEIR WAY TO OR FROM SCHOOL, PAST 30 DAYS

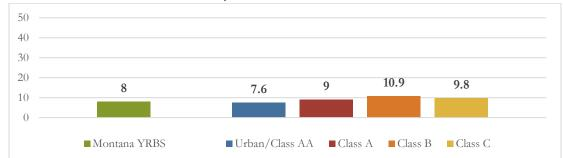


#### WERE THREATENED OR INJURED WITH A WEAPON ON SCHOOL PROPERTY, PAST 12 MONTHS



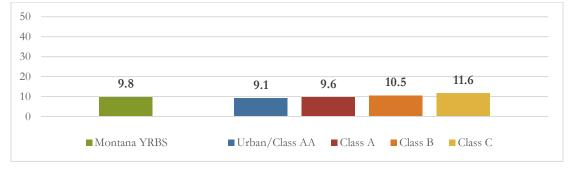
#### WERE IN A PHYSICAL FIGHT, PAST 30 DAYS



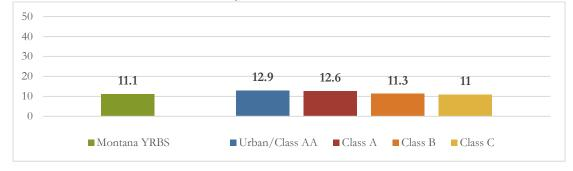


WERE IN A PHYSICAL FIGHT ON SCHOOL PROPERTY, PAST 12 MONTHS

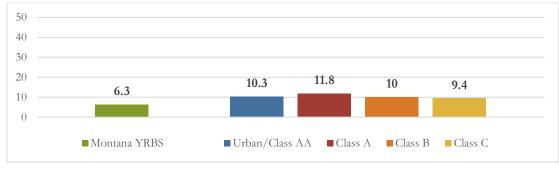
#### HAD EVER BEEN FORCED TO HAVE SEXUAL INTERCOURSE WHEN THEY DID NOT WANT TO

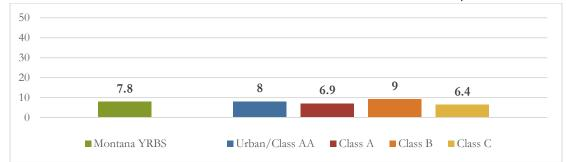


HAD EXPERIENCED SEXUAL VIOLENCE (BEING FORCED TO DO SEXUAL THINGS SUCH AS KISSING, TOUCHING, OR BEING PHYSICALLY FORCED TO HAVE SEXUAL INTERCOURSE), PAST **12** MONTHS



HAD BEEN FORCED BY SOMEONE THEY WERE DATING OR GOING OUT WITH TO DO SEXUAL THINGS THEY DID NOT WANT TO DO, PAST 12 MONTHS





HAD BEEN PHYSICALLY HURT ON PURPOSE BY SOMEONE THEY WERE DATING OR GOING OUT WITH, PAST 12 MONTHS

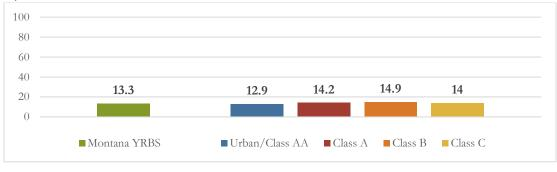
#### WERE BULLIED ON SCHOOL PROPERTY, PAST 12 MONTHS

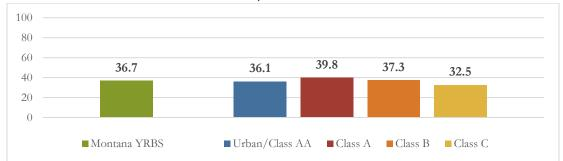


#### HAD BEEN ELECTRONICALLY BULLIED, PAST 12 MONTHS



# HAD BEEN THE VICTIM OF TEASING OR NAME CALLING BECAUSE SOMEONE THOUGHT THEY WERE GAY, LESBIAN, OR BISEXUAL, PAST 12 MONTHS



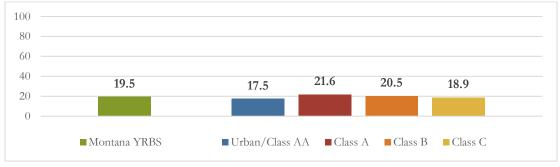


#### FELT SAD OR HOPELESS FOR 2 WEEKS OR MORE IN A ROW, PAST 12 MONTHS

#### SERIOUSLY CONSIDERED ATTEMPTING SUICIDE, PAST 12 MONTHS



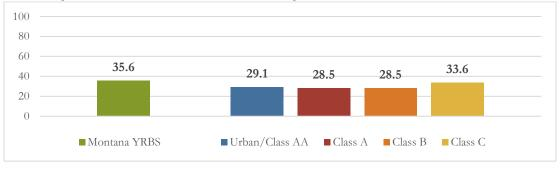
#### MADE A PLAN ABOUT HOW THEY WOULD ATTEMPT SUICIDE, PAST 12 MONTHS



#### ATTEMPTED SUICIDE, PAST 12 MONTHS



HAD A SUICIDE ATTEMPT THAT RESULTED IN AN INJURY, POISONING, OR OVERDOSE THAT REQUIRED MEDICAL TREATMENT, PAST 12 MONTHS [AMONG STUDENTS WHO ATTEMPTED SUICIDE]

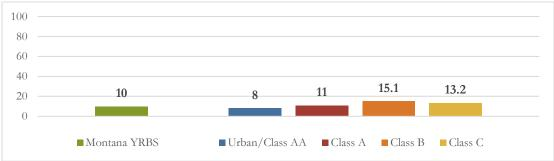




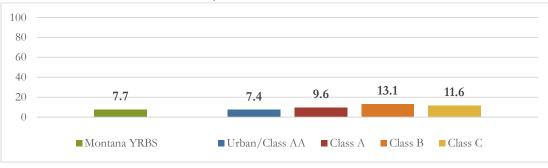


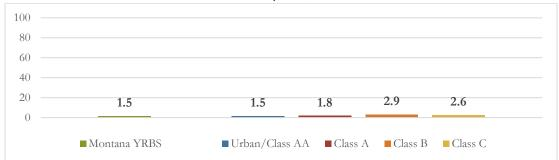
EVER TRIED CIGARETTE SMOKING

#### FIRST TRIED CIGARETTE SMOKING BEFORE AGE 13 YEARS



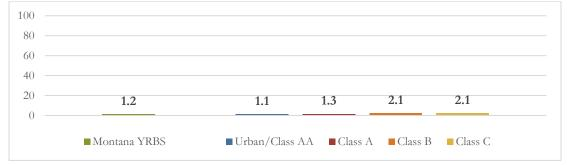
#### SMOKED A CIGARETTE DURING THE PAST 30 DAYS, 'CURRENTLY SMOKE'





#### SMOKED CIGARETTES ON 20 OR MORE OF THE PAST 30 DAYS, 'FREQUENTLY SMOKE'

#### SMOKED CIGARETTES ON EACH OF THE PAST **30** DAYS, 'DAILY SMOKER'



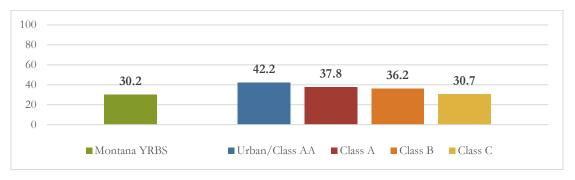
#### SMOKED MORE THAN 10 CIGARETTES PER DAY



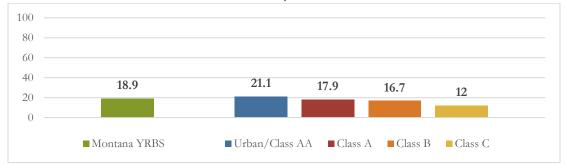
#### EVER USED AN ELECTRONIC VAPOR PRODUCT IN THEIR LIFETIME



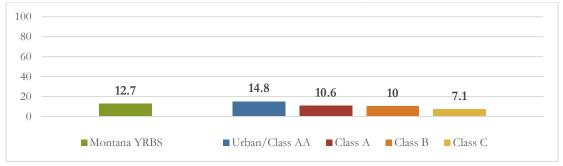




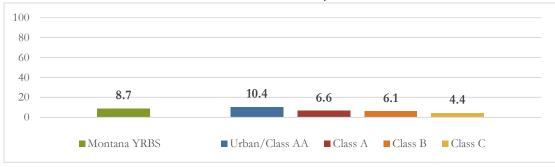
#### USED AN ELECTRONIC VAPOR PRODUCT ON SCHOOL PROPERTY, PAST 30 DAYS



#### USED AN ELECTRONIC VAPOR PRODUCT ON 20 OR MORE OF THE PAST 30 DAYS, 'FREQUENTLY USE'



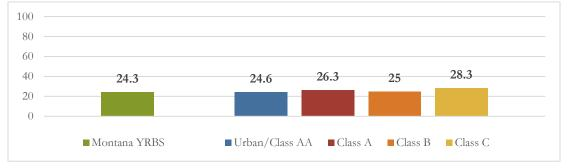
#### USED AN ELECTRONIC VAPOR PRODUCT ON EACH OF THE PAST **30** DAYS, 'DAILY USE'



# USUALLY GOT THEIR ELECTRONIC VAPOR PRODUCTS BY BUYING THEM IN A STORE SUCH AS A CONVENIENCE STORE, SUPERMARKET, DISCOUNT STORE, GAS STATION, OR VAPE STORE.



#### USED ELECTRONIC VAPOR PRODUCTS MAINLY BECAUSE A FRIEND OR FAMILY MEMBER USED THEM



#### CURRENTLY USED CHEWING TOBACCO, SNUFF, DIP, SNUS, OR DISSOLVABLE TOBACCO PRODUCTS, PAST 30 DAYS



#### CURRENTLY SMOKED CIGARS, PAST 30 DAYS

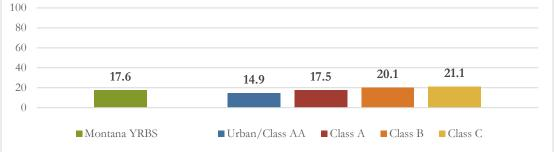


#### TRIED TO QUIT USING ALL TOBACCO PRODUCTS, PAST 12 MONTHS



#### ALCOHOL AND OTHER DRUG USE

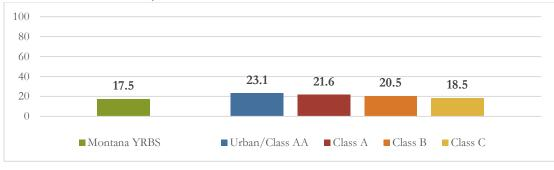
# HAD THEIR FIRST DRINK OF ALCOHOL BEFORE AGE 13 YEARS



#### CURRENTLY DRANK ALCOHOL, PAST 30 DAYS



# CURRENTLY WERE BINGE DRINKING (4 OR MORE DRINKS IN A ROW FOR FEMALES, OR 5 OR MORE DRINKS IN A ROW FOR MALES, WITHIN A COUPLE OF HOURS) PAST 30 DAYS





HAD 10 OR MORE DRINKS IN A ROW, WITHIN A COUPLE OF HOURS, PAST 30 DAYS

#### USUALLY GOT THE ALCOHOL THEY DRANK BY SOMEONE GIVING IT TO THEM



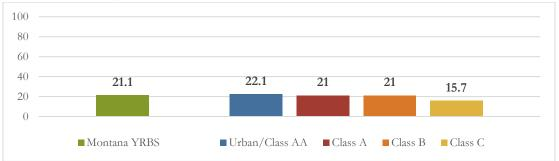


#### EVER USED MARIJUANA

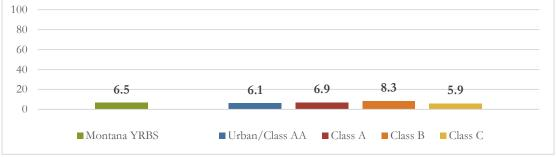
#### TRIED MARIJUANA FOR THE FIRST TIME BEFORE AGE 13 YEARS



#### CURRENTLY USED MARIJUANA, PAST **30** DAYS



## **EVER USED SYNTHETIC MARIJUANA**

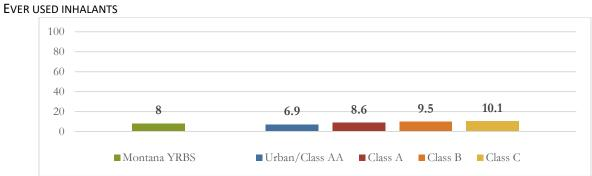


#### EVER TOOK PRESCRIPTION PAIN MEDICINE WITHOUT A DOCTOR'S PRESCRIPTION OR DIFFERENTLY THAN HOW A DOCTOR TOLD THEM TO USE IT



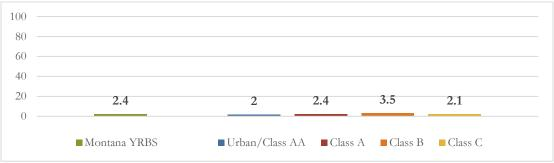


#### EVER USED COCAINE





#### **EVER USED METHAMPHETAMINES**

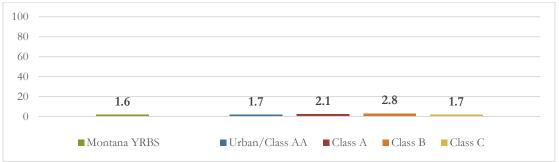


#### 100 80 -60 — 40 -20 4.3 4.8 4 3.8 3.4 0 Montana YRBS ■ Urban/Class AA ■ Class A ■ Class B ■ Class C

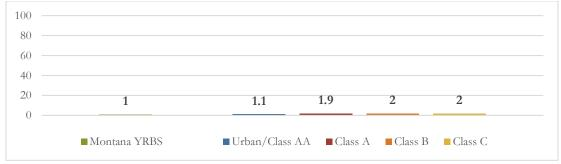
#### EVER USED ECSTASY

16

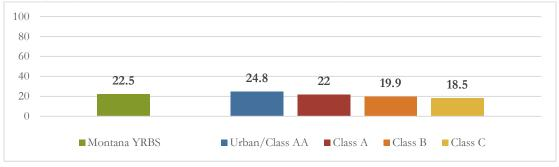
#### EVER TOOK STEROIDS WITHOUT A DOCTOR'S PRESCRIPTION



#### EVER INJECTED ANY ILLEGAL DRUG



#### WERE OFFERED, SOLD, OR GIVEN AN ILLEGAL DRUG ON SCHOOL PROPERTY/PAST 12 MONTHS



#### SEXUAL BEHAVIORS



#### EVER HAD SEXUAL INTERCOURSE

#### **SEXUAL BEHAVIORS**



#### HAD SEXUAL INTERCOURSE FOR THE FIRST TIME BEFORE AGE 13 years

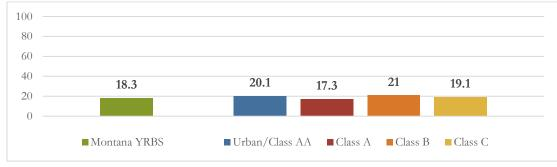
#### HAD SEXUAL INTERCOURSE WITH FOUR OR MORE PERSONS DURING THEIR LIFE



#### WERE CURRENTLY SEXUALLY ACTIVE, PAST 3 MONTHS



#### DRANK ALCOHOL OR USED DRUGS BEFORE LAST SEXUAL INTERCOURSE

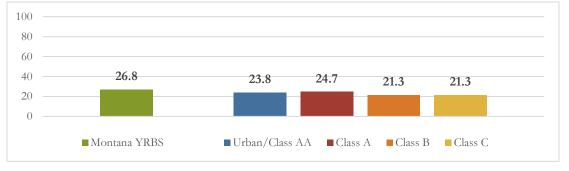


#### SEXUAL BEHAVIORS



### USED A CONDOM DURING LAST SEXUAL INTERCOURSE

#### USED BIRTH CONTROL PILLS BEFORE LAST SEXUAL INTERCOURSE



#### **DIETARY BEHAVIORS AND NUTRITION**

#### DESCRIBED THEMSELVES ARE SLIGHTLY OR VERY OVERWEIGHT





#### WERE TRYING TO LOSE WEIGHT

#### **DIETARY BEHAVIORS AND NUTRITION**

 100
 80

 60
 32.4
 34.2
 31.5
 27.8
 26.3

 20
 0
 0
 0
 0
 0
 0

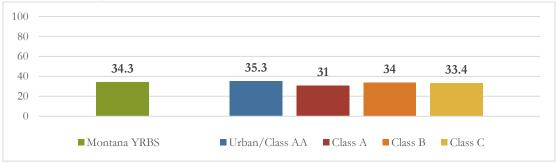
 Montana YRBS
 Urban/Class AA
 Class A
 Class B
 Class C



### DID NOT EAT FRUIT, PAST 7 DAYS



#### DID NOT EAT GREEN SALAD, PAST 7 DAYS

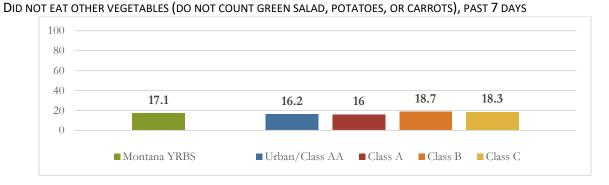


#### DID NOT EAT POTATOES, PAST 7 DAYS

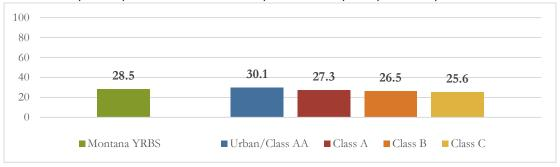


#### **DIETARY BEHAVIORS AND NUTRITION**





#### DID NOT DRINK A CAN, BOTTLE, OR GLASS OF SODA OR POP, SUCH AS COKE, PEPSI, OR SPRITE, PAST 7 DAYS





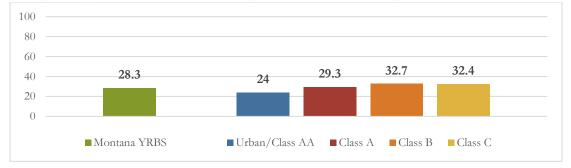
#### DID NOT DRINK MILK, PAST 7 DAYS

#### **DIETARY BEHAVIORS AND NUTRITION**

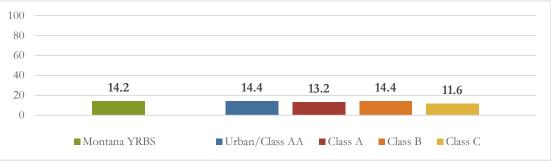
DRANK 3 OR MORE GLASSES OF MILK PER DAY, PAST 7 DAYS



DRANK A CAN, BOTTLE, OR GLASS OF AN ENERGY DRINK, SUCH AS RED BULL OR JOLT, PAST 7 DAYS



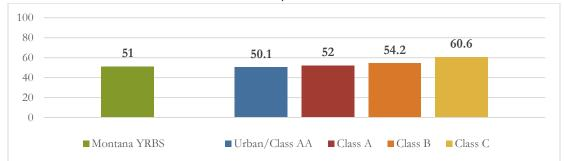




#### ATE BREAKFAST ON EACH OF THE PAST **7** DAYS



#### PHYSICAL ACTIVITY



#### WERE PHYSICALLY ACTIVE FOR AT LEAST 60 MINUTES PER DAY, ON 5 OF THE PAST 7 DAYS

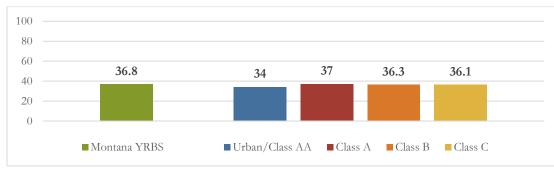
#### DID NOT PARTICIPATE IN AT LEAST 60 MINUTES OF PHYSICAL ACTIVITY ON ANY OF THE PAST 7 DAYS







Played video or computer games or spent time watching videos, texting, or using social media on a smartphone, computer, XBox, PlayStation, iPad, or other tablet for 3 or more hours on an average school day



#### **PHYSICAL ACTIVITY**



#### ATTENDED PHYSICAL EDUCATION (PE) CLASSES ON ALL 5 DAYS OF AN AVERAGE WEEK

#### PLAYED ON AT LEAST ONE SPORTS TEAM RUN BY THEIR SCHOOL OR COMMUNITY GROUPS, PAST 12 MONTHS

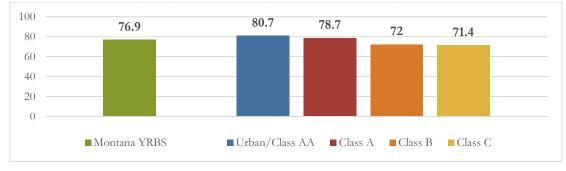


#### HAD A CONCUSSION FROM PLAYING A SPORT OR BEING PHYSICALLY ACTIVE, PAST 12 MONTHS

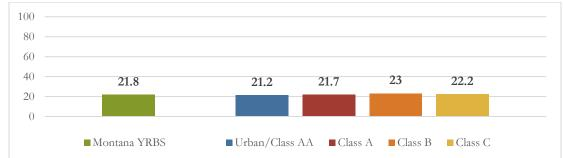


#### **OTHER HEALTH-RELATED TOPICS**





#### **OTHER HEALTH-RELATED BEHAVIORS**



#### HAVE BEEN TOLD BY A DOCTOR OR NURSE THAT THEY HAVE ASTHMA

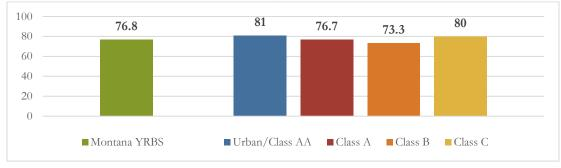
#### GOT 8 OR MORE HOURS OF SLEEP ON AN AVERAGE SCHOOL NIGHT



#### DID NOT USUALLY SLEEP IN THEIR PARENT'S OR GUARDIAN'S HOME, PAST 30 DAYS



#### DESCRIBED THEIR GRADES IN SCHOOL AS MOSTLY A'S OR B'S, PAST 12 MONTHS



#### **OTHER HEALTH-RELATED BEHAVIORS**



USED AN INDOOR TANNING DEVICE SUCH AS A SUNLAMP, SUNBED, OR TANNING BOOTH, PAST 12 MONTHS

# RECEIVED HELP FROM A RESOURCE TEACHER, SPEECH THERAPIST, OR OTHER SPECIAL EDUCATION TEACHER, PAST 12 MONTHS



DEMOGRA	APHICS	Perce	entage o	f studer	nts
Question	Responses	Urban/	Class	Class	Class
Q-1. How o	old are you?	Class AA	Α	В	С
А.	12 years old or younger	0.2	0.3	0.3	0.3
В.	13 years old	0.0	0.3	0.1	0.0
С.	14 years old	9.9	10.1	10.7	10.6
D.	15 years old	25.6	29.0	27.8	26.4
E.	16 years old	26.3	25.9	24.4	26.0
F.	17 years old	24.7	19.6	22.6	22.2
G.	18 years old or older	13.3	14.8	14.1	14.5
Q-2. What i	is your sex?				
А.	Female	49.0	51.0	48.4	48.1
В.	Male	51.0	49.0	51.6	51.9
			•		
Q-3. In wha	at grade are you?				
А.	9th grade	23.9	29.2	30.1	28.0
В.	10 <sup>th</sup> grade	27.1	28.2	26.0	26.1
C.	11 <sup>th</sup> grade	26.3	20.4	22.7	23.4
D.	12 <sup>th</sup> grade	22.4	21.8	21.0	22.2
E.	Ungraded or other grade	0.3	0.4	0.2	0.3
Q-4. Are yo	ou Hispanic or Latino?				
А.	Yes	9.6	9.3	9.3	6.6
В.	No	90.4	90.7	90.7	93.4
Q-5. What i	is your race?				
А.	American Indian or Alaskan Native	6.6	13.7	22.1	14.2
В.	Asian	3.4	2.6	2.2	2.1
C.	Black or African American	2.9	2.0	2.9	1.9
D.	Native Hawaiian or Other Pacific Islander	1.9	1.7	1.3	0.7
E.	White	85.2	80.0	71.5	81.1
			<u> </u>		
Q-6. How t	all are you without your shoes on?				
А.	Less than 4 ft	0.0	0.0	0.0	0.0
В.	4ft to 4ft, 6in	0.3	0.1	0.3	0.2
C.	4ft, 7in to 5 ft	2.4	3.4	2.4	2.0
D.	5ft, 1in to 5ft, 6in	38.8	39.4	38.2	35.8
E.	Over 5ft, 6in	58.5	57.1	59.1	62.0
				-	

### Frequency Distributions – 2019 Questionnaire

DEMOGE	RAPHICS	Perce	entage o	nts	
Question	Responses	Urban/	Class	Class	Class
Q-7. How m	nuch do you weigh without your shoes on?	Class AA	Α	В	С
А.	Less than 90 lbs	0.4	0.2	0.1	0.2
В.	90-99 lbs	1.2	1.8	1.3	1.3
С.	100-109 lbs	4.8	3.9	3.8	2.7
D.	110-119 lbs	9.6	9.6	9.3	6.9
E.	120-129 lbs	14.8	12.4	12.2	11.9
F.	130-139 lbs	16.0	15.4	13.8	13.8
G.	140 lbs+	53.2	56.7	59.5	63.2
					-
UNINTEN	TIONAL INJURIES AND VIOLENCE				
-	ften do you wear a seat belt when riding in a car driven by				
someone els					
А.	Never	2.2	1.9	3.2	3.6
В.	Rarely	3.4	5.7	7.9	6.9
С.	Sometimes	6.0	12.8	12.9	12.9
D.	Most of the time	26.5	31.8	32.6	37.6
E.	Always	61.9	47.8	43.4	39.0
			[	[	[
Q-9. How o	ften do you wear a seat belt when driving a car?				
А.	I do not drive a car	19.4	21.2	19.2	16.3
В.	Never	1.4	2.8	3.0	3.0
С.	Rarely	2.3	4.7	5.5	5.3
D.	Sometimes	3.2	6.5	7.1	9.1
E.	Most of the time	10.6	12.3	15.8	20.7
F.	Always	63.1	52.5	49.4	45.6
		1			1
	g the past 30 days, how many times did you ride in a car or other en by someone who had been drinking alcohol?				
А.	0 times	80.6	81.5	80.6	80.3
В.	1 time	9.1	8.8	7.8	7.4
С.	2 or 3 times	6.0	5.0	6.7	6.7
D.	4 or 5 times	1.8	1.4	1.1	2.0
E.	6 or more times	2.5	3.3	3.8	3.6
	g the past 30 days, how many times did you drive a car or other a you had been drinking alcohol?				
А.	I did not drive a car or other vehicle during the past 30 days	26.7	28.6	28.9	23.8
В.	0 times	66.5	65.8	64.5	69.2
C.	1 time	3.7	2.9	3.0	3.0
D.	2 or 3 times	2.1	1.7	1.7	1.9
E.	4 or 5 times	0.4	0.3	0.7	0.7
F.	6 or more times	0.6	0.7	1.2	1.4

UNINTEN	TIONAL INJURIES AND VIOLENCE	Perce	entage o	of studer	nts
Question	Responses				
Q-12. Durin	ng the past 30 days, on how many days did you text or e-mail	Urban/	Class	Class	Class
	g a car or other vehicle?	Class AA	Α	В	С
А.	I did not drive a car or other vehicle during the past 30 days	24.0	25.7	25.2	21.3
В.	0 days	31.4	33.6	35.0	36.1
C.	1 or 2 days	12.5	12.3	13.8	15.0
D.	3 to 5 days	6.0	6.4	4.9	7.2
E.	6 to 9 days	5.6	3.5	4.2	5.1
F.	10 to 19 days	5.3	5.1	5.2	5.5
G.	20 to 29 days	4.9	4.7	3.9	2.8
Н.	All 30 days	10.3	8.7	7.8	7.0
phone (such other vehicle	ng the past 30 days did you use the Internet or apps on your cell a as YouTube, Instagram, or Facebook) while driving a car or e? (Do not count using your cell phone to get driving directions nine your location.)				
А.	I did not drive a car or other vehicle during the past 30 days	23.7	25.3	24.5	20.6
В.	0 days	37.7	38.5	40.1	42.5
C.	1 or 2 days	10.6	10.4	10.2	12.2
D.	3 to 5 days	5.1	5.6	5.0	4.7
E.	6 to 9 days	3.4	2.9	3.2	4.2
F.	10 to 19 days	4.3	3.6	4.5	4.3
G.	20 to 29 days	4.5	3.8	3.4	3.5
H.	All 30 days	10.7	9.9	9.1	8.0
	ng the past 30 days, on how many days did you carry a weapon n, knife, or club?				
А.	0 days	79.9	74.5	72.9	69.4
В.	1 day	4.5	5.5	5.0	5.5
C.	2 or 3 days	5.0	4.9	6.1	6.8
D.	4 or 5 days	2.0	2.7	2.5	3.1
E.	6 or more days	8.6	12.4	13.5	15.2
	ng the past 30 days, on how many days did you carry a weapon n, knife, or club on school property?				
А.	0 days	93.9	90.7	89.9	89.4
11.	1 day	1.4	2.4	2.5	2.9
В.	1 day				
	2 or 3 days	1.1	1.4	1.3	2.1
В.	5		1.4 0.4	1.3 0.7	2.1 0.7

UNINIEN	tion Responses	Perce	entage o	tage of studer	
Question	Responses				
Q-16. Durin	g the past 30 days, on how many days did you carry a gun? (Do				
	e days when you carried a gun only for hunting or for a sport,	Urban/	Class	Class	Class
such as targe	et shooting.)	Class AA	Α	В	С
А.	0 days	93.8	91.6	89.9	87.8
В.	1 day	1.9	2.0	2.1	2.4
С.	2 or 3 days	1.9	1.8	2.6	2.7
D.	4 or 5 days	0.3	1.3	1.1	1.0
E.	6 or more days	2.1	3.3	4.3	6.1
	g the past 30 days, how many days did you not go to school felt you would be unsafe at school or on your way to or from				
A.	0 days	89.9	88.9	91.1	92.9
B.	1 day	5.3	6.3	4.2	3.6
<u>.</u> С.	2 or 3 days	3.4	3.0	2.4	1.9
D.	4 or 5 days	0.7	0.6	0.7	0.5
E.	6 or more days	0.7	1.2	1.6	1.1
		0.17		110	
	g the past 12 months, how many times has someone threatened				
or injured yo property?	ou with a weapon such as a gun, knife, or club on school	92.7	89.8	92.3	92.4
or injured yo property? A.	ou with a weapon such as a gun, knife, or club on school 0 times	92.7 3.0	<u>89.8</u> 5.8	92.3 3.0	92.4
or injured yo property? A. B.	0 times 1 time	3.0	5.8	3.0	3.8
or injured yo property? A. B. C.	0 times 2 or 3 times	3.0 2.5	5.8 2.4	3.0 2.4	3.8 2.3
or injured ye property? A. B. C. D.	0 times 1 time 2 or 3 times 4 or 5 times	3.0 2.5 0.5	5.8 2.4 0.8	3.0 2.4 0.7	3.8 2.3 0.8
or injured yo property? A. B. C. D. E.	0 times 1 time 2 or 3 times 4 or 5 times 6 or 7 times	3.0 2.5 0.5 0.4	5.8 2.4 0.8 0.2	3.0 2.4 0.7 0.4	3.8 2.3 0.8 0.2
or injured ye property? A. B. C. D. E. F.	0 times 1 time 2 or 3 times 4 or 5 times 8 or 9 times	3.0 2.5 0.5 0.4 0.1	5.8 2.4 0.8 0.2 0.1	3.0 2.4 0.7 0.4 0.3	3.8 2.3 0.8 0.2 0.1
or injured yo property? A. B. C. D. E.	0 times 1 time 2 or 3 times 4 or 5 times 6 or 7 times	3.0 2.5 0.5 0.4	5.8 2.4 0.8 0.2	3.0 2.4 0.7 0.4	3.8 2.3 0.8 0.2 0.1 0.0
or injured ye property? A. B. C. D. E. F. G.	0 times 1 time 2 or 3 times 4 or 5 times 6 or 7 times 8 or 9 times 10 or 11 times	3.0 2.5 0.5 0.4 0.1 0.1	5.8 2.4 0.8 0.2 0.1 0.1	3.0 2.4 0.7 0.4 0.3 0.1	3.8 2.3 0.8 0.2 0.1 0.0
or injured ye property? A. B. C. D. E. F. G. H.	0 times 1 time 2 or 3 times 4 or 5 times 6 or 7 times 8 or 9 times 10 or 11 times	3.0 2.5 0.5 0.4 0.1 0.1	5.8 2.4 0.8 0.2 0.1 0.1	3.0 2.4 0.7 0.4 0.3 0.1	
or injured ye property? A. B. C. D. E. F. G. H. Q-19. Durin	0 times 1 time 2 or 3 times 4 or 5 times 6 or 7 times 8 or 9 times 10 or 11 times 12 or more times	3.0 2.5 0.5 0.4 0.1 0.1	5.8 2.4 0.8 0.2 0.1 0.1	3.0 2.4 0.7 0.4 0.3 0.1	3.8 2.3 0.8 0.2 0.1 0.0
or injured ye property? A. B. C. D. E. F. G. H. Q-19. Durin fight?	0 times 1 time 2 or 3 times 4 or 5 times 6 or 7 times 10 or 11 times 12 or more times 12 or more times 13 or more times 14 or 5 times 15 or 9 times 10 or 11 times 10 or 11 times 10 or 11 times 11 or more times 12 or more times 13 or more times 14 or 5 times 15 or more times 16 or 7 times 17 or more times 17 or more times 18 or 9 times 19 or more times 10 or 11 times 10 o	3.0 2.5 0.5 0.4 0.1 0.1 0.7	5.8 2.4 0.8 0.2 0.1 0.1 0.8	3.0 2.4 0.7 0.4 0.3 0.1 0.8	3.8 2.3 0.8 0.2 0.1 0.0 0.0 0.4
or injured ye property? A. B. C. D. E. F. G. H. Q-19. Durin fight? A.	0 times         1 time         2 or 3 times         4 or 5 times         6 or 7 times         8 or 9 times         10 or 11 times         12 or more times         g the past 12 months, how many times were you in a physical         0 times	3.0 2.5 0.5 0.4 0.1 0.1 0.7	5.8 2.4 0.8 0.2 0.1 0.1 0.8 78.0	3.0 2.4 0.7 0.4 0.3 0.1 0.8 72.5	3.8 2.3 0.8 0.2 0.1 0.1 0.0 0.4 75.9
or injured ye property? A. B. C. D. E. F. G. H. Q-19. Durin fight? A. B.	0 u with a weapon such as a gun, knife, or club on school         0 times         1 time         2 or 3 times         4 or 5 times         6 or 7 times         8 or 9 times         10 or 11 times         12 or more times         g the past 12 months, how many times were you in a physical         0 times         1 time	3.0 2.5 0.5 0.4 0.1 0.1 0.7 78.5 10.8	5.8 2.4 0.8 0.2 0.1 0.1 0.8 78.0 10.7	3.0 2.4 0.7 0.4 0.3 0.1 0.8 72.5 12.5	3.8 2.3 0.8 0.2 0.1 0.0 0.4 0.4 75.9 10.7
or injured ye property? A. B. C. D. E. F. G. H. Q-19. Durir fight? A. B. C.	0 times         1 time         2 or 3 times         4 or 5 times         6 or 7 times         8 or 9 times         10 or 11 times         12 or more times         g the past 12 months, how many times were you in a physical         0 times         1 time         2 or 3 times	3.0 2.5 0.5 0.4 0.1 0.1 0.7 78.5 10.8 6.5	5.8 2.4 0.8 0.2 0.1 0.1 0.1 0.8 78.0 10.7 6.7	3.0 2.4 0.7 0.4 0.3 0.1 0.8 72.5 12.5 8.3	3.8 2.3 0.8 0.2 0.1 0.1 0.0 0.4 75.9 10.7 7.8 2.7
or injured ye property? A. B. C. D. E. F. G. H. Q-19. Durin fight? A. B. C. D.	0 times         1 time         2 or 3 times         4 or 5 times         6 or 7 times         8 or 9 times         10 or 11 times         12 or more times         g the past 12 months, how many times were you in a physical         0 times         1 time         2 or 3 times         4 or 5 times	3.0 2.5 0.5 0.4 0.1 0.1 0.7 78.5 10.8 6.5 1.4	5.8 2.4 0.8 0.2 0.1 0.1 0.8 78.0 10.7 6.7 1.9	3.0 2.4 0.7 0.4 0.3 0.1 0.8 72.5 12.5 8.3 2.4	3.8 2.3 0.8 0.2 0.1 0.0 0.4 75.9 10.7 7.8
or injured ye property? A. B. C. D. E. F. G. H. Q-19. Durin fight? A. B. C. D. E.	0 u with a weapon such as a gun, knife, or club on school         0 times         1 time         2 or 3 times         4 or 5 times         6 or 7 times         8 or 9 times         10 or 11 times         12 or more times         g the past 12 months, how many times were you in a physical         0 times         1 time         2 or 3 times         6 or 7 times	3.0 2.5 0.5 0.4 0.1 0.1 0.7 78.5 10.8 6.5 1.4 0.7	5.8 2.4 0.8 0.2 0.1 0.1 0.8 78.0 10.7 6.7 1.9 1.0	3.0 2.4 0.7 0.4 0.3 0.1 0.8 72.5 12.5 8.3 2.4 1.1	3.8 2.3 0.2 0.1 0.0 0.4 75.9 10.7 7.8 2.7 0.7

Question Responses	TIONAL INJURIES AND VIOLENCE	Perce	entage o	f studer	ents
Question	Responses				
Q-20. Durin	g the past 12 months, how many times were you in a physical	Urban/	Class	Class	Class
	pol property?	Class AA	Α	В	С
А.	0 times	92.5	91.0	89.1	90.3
В.	1 time	5.0	5.9	6.6	6.7
С.	2 or 3 times	1.4	2.1	2.5	2.0
D.	4 or 5 times	0.3	0.3	0.5	0.3
E.	6 or 7 times	0.2	0.2	0.3	0.2
F.	8 or 9 times	0.1	0.0	0.1	0.1
G.	10 or 11 times	0.1	0.1	0.1	0.0
H.	12 or more times	0.4	0.4	0.8	0.4
Q-21. Have	you ever been physically forced to have sexual intercourse?				
А.	Yes	9.1	9.7	10.5	11.6
В.	No	90.9	90.3	89.5	88.4
		[	[		
do sexual th	g the past 12 months, how many times did anyone force you to ings that you did not want to do? (Count such things as kissing, being physically forced to have sexual intercourse.)				
do sexual th	ings that you did not want to do? (Count such things as kissing,	87.1	87.4	88.7	89.0
do sexual the touching, or	ings that you did not want to do? (Count such things as kissing, being physically forced to have sexual intercourse.)	87.1 6.8	87.4 6.7	88.7 6.2	
do sexual the touching, or A.	ings that you did not want to do? (Count such things as kissing, being physically forced to have sexual intercourse.) 0 times				5.5
do sexual the touching, or A. B.	ings that you did not want to do? (Count such things as kissing, being physically forced to have sexual intercourse.) 0 times 1 time	6.8	6.7	6.2	5.5 3.4
do sexual the touching, or A. B. C.	ings that you did not want to do? (Count such things as kissing, being physically forced to have sexual intercourse.) 0 times 1 time 2 or 3 times	6.8 3.6	6.7 4.0	6.2 2.9	89.0 5.5 3.4 0.7 1.4
do sexual th touching, or A. B. C. D.	ings that you did not want to do? (Count such things as kissing, being physically forced to have sexual intercourse.) 0 times 1 time 2 or 3 times 4 or 5 times	6.8 3.6 0.8	6.7 4.0 0.7	6.2 2.9 0.8	5.5 3.4 0.7
do sexual th touching, or A. B. C. D. E. Q-23. Durin dating or go	ings that you did not want to do? (Count such things as kissing, being physically forced to have sexual intercourse.) 0 times 1 time 2 or 3 times 4 or 5 times 6 or more times g the past 12 months, how many times did someone you were ing out with force you to do sexual things that you did not want at such things as kissing, touching, or being physically forced to	6.8 3.6 0.8	6.7 4.0 0.7	6.2 2.9 0.8	5.5 3.4 0.7
do sexual th touching, or A. B. C. D. E. Q-23. Durin dating or go to do? (Cour	ings that you did not want to do? (Count such things as kissing, being physically forced to have sexual intercourse.) 0 times 1 time 2 or 3 times 4 or 5 times 6 or more times g the past 12 months, how many times did someone you were ing out with force you to do sexual things that you did not want at such things as kissing, touching, or being physically forced to	6.8 3.6 0.8	6.7 4.0 0.7	6.2 2.9 0.8	5.5 3.4 0.7 1.4
do sexual th touching, or A. B. C. D. E. Q-23. Durin dating or go to do? (Cour have sexual	ings that you did not want to do? (Count such things as kissing, being physically forced to have sexual intercourse.) 0 times 1 time 2 or 3 times 4 or 5 times 6 or more times g the past 12 months, how many times did someone you were ing out with force you to do sexual things that you did not want at such things as kissing, touching, or being physically forced to intercourse.)	6.8 3.6 0.8 1.7	6.7 4.0 0.7 1.2	6.2 2.9 0.8 1.4	5.5 3.4 0.7
do sexual the touching, or A. B. C. D. E. Q-23. Durin dating or go to do? (Cour have sexual A.	Ings that you did not want to do? (Count such things as kissing, being physically forced to have sexual intercourse.) 0 times 1 time 2 or 3 times 4 or 5 times 6 or more times g the past 12 months, how many times did someone you were ing out with force you to do sexual things that you did not want nt such things as kissing, touching, or being physically forced to intercourse.) I did not date or go out with anyone during the past 12 months	6.8 3.6 0.8 1.7 35.7	6.7 4.0 0.7 1.2 35.1	6.2 2.9 0.8 1.4 34.5	5.5 3.4 0.7 1.4 34.9 59.0
do sexual th touching, or A. B. C. D. E. Q-23. Durin dating or go to do? (Cour have sexual A. B.	Ings that you did not want to do? (Count such things as kissing, being physically forced to have sexual intercourse.) 0 times 1 time 2 or 3 times 4 or 5 times 6 or more times g the past 12 months, how many times did someone you were ing out with force you to do sexual things that you did not want at such things as kissing, touching, or being physically forced to intercourse.) I did not date or go out with anyone during the past 12 months 0 times	6.8 3.6 0.8 1.7 35.7 57.7	6.7 4.0 0.7 1.2 35.1 57.2	6.2 2.9 0.8 1.4 34.5 59.0	5.5 3.4 0.7 1.4 34.9 59.0 2.8
do sexual th touching, or A. B. C. D. E. Q-23. Durin dating or go to do? (Cour have sexual A. B. C.	ings that you did not want to do? (Count such things as kissing, being physically forced to have sexual intercourse.) 0 times 1 time 2 or 3 times 4 or 5 times 6 or more times g the past 12 months, how many times did someone you were ing out with force you to do sexual things that you did not want at such things as kissing, touching, or being physically forced to intercourse.) I did not date or go out with anyone during the past 12 months 0 times 1 time	6.8 3.6 0.8 1.7 35.7 57.7 2.7	6.7 4.0 0.7 1.2 35.1 57.2 4.0	6.2 2.9 0.8 1.4 34.5 59.0 2.8	5.5 3.4 0.7 1.4 34.9

UNINTEN	TIONAL INJURIES AND VIOLENCE	Perce	entage o	of studer	nts
Question	Responses				
	ng the past 12 months, how many times did someone you were	<b></b>	~		a
	ing out with physically hurt you on purpose? (Count such things	Urban/	Class	Class	Class
as being hit,	slammed into something, or injured with an object or weapon.)	Class AA	A	В	С
А.	I did not date or go out with anyone during the past 12 months	34.6	34.6	34.0	35.2
В.	0 times	60.2	60.9	60.0	60.6
C.	1 time	2.1	2.0	2.3	1.9
D.	2 or 3 times	1.5	1.2	1.7	1.2
E.	4 or 5 times	0.4	0.4	0.6	0.3
F.	6 or more times	1.2	0.9	1.4	0.8
Q-25. Durir property?	ng the past 12 months, have you ever been bullied on school				
А.	Yes	22.8	25.4	23.9	25.2
В.	No	77.2	74.6	76.1	74.8
	ng the past 12 months, have you ever been electronically bullied? g bullied through texting, Instagram, Facebook, or other social				
А.	Yes	17.6	20.0	17.9	18.0
В.	No	82.4	80.0	82.1	82.0
	ng the past 12 months, have you ever been the victim of teasing ling because someone thought you were gay, lesbian, or bisexual?				
А.	Yes	12.9	14.2	14.9	14.0
В.	No	87.1	85.8	85.1	86.0
	ng the past 12 months, did you ever feel so sad or hopeless y day for two weeks or more in a row that you stopped doing				
А.	activities?	244	39.8	37.4	32.5
	Yes	36.1			
В.		36.1 63.9	60.2	62.6	67.5
В.	Yes			62.6	67.5
Q-29. Durir	Yes			62.6	67.5
	Yes No		60.2		67.5
Q-29. Durir suicide?	Yes No	63.9		62.6 24.1 75.9	

UNINILIN	TIONAL INJURIES AND VIOLENCE	VIOLENCE Percentage of students				
Question	Responses					
Q-30. Durin	g the past 12 months, did you make a plan about how you would	Urban/	Class	Class	Class	
attempt suic		Class AA	Α	В	С	
А.	Yes	17.5	21.6	20.5	18.9	
В.	No	82.5	78.4	79.5	81.1	
Q-31. Durin suicide?	g the past 12 months, how many times did you actually attempt					
А.	0 times	88.0	84.0	84.7	85.6	
В.	1 time	8.3	11.3	10.1	9.9	
С.	2 or 3 times	2.7	3.5	3.6	3.4	
D.	4 or 5 times	0.6	0.4	0.7	0.5	
E.	6 or more times	0.4	0.8	0.9	0.6	
	attempted suicide during the past 12 months, did any attempt					
or nurse?	njury, poisoning, or overdose that had to be treated by a doctor					
	I did not attempt suicide during the past 12 months	88.6	83.9	82.4	82.4	
or nurse?		88.6 3.3	83.9 4.6	82.4 5.0	82.4 5.9	
or nurse? A.	I did not attempt suicide during the past 12 months					
or nurse? A. B.	I did not attempt suicide during the past 12 months Yes	3.3	4.6	5.0	5.9	
or nurse? A. B.	I did not attempt suicide during the past 12 months Yes No	3.3	4.6	5.0	5.9	
or nurse? A. B. C. TOBACCO	I did not attempt suicide during the past 12 months Yes No	3.3	4.6	5.0	5.9	
or nurse? A. B. C. TOBACCO	I did not attempt suicide during the past 12 months Yes No USE	3.3	4.6	5.0	5.9	
or nurse? A. B. C. <b>TOBACCO</b> Q-33. Have	I did not attempt suicide during the past 12 months Yes No USE you ever tried cigarette smoking, even one or two puffs?	3.3 8.1	4.6	5.0	5.9 11.7 38.4	
or nurse? A. B. C. <b>TOBACCO</b> Q-33. Have A.	I did not attempt suicide during the past 12 months Yes No USE you ever tried cigarette smoking, even one or two puffs? Yes	3.3 8.1 26.5	4.6 11.5 32.2	5.0 12.6 40.1	5.9	
or nurse? A. B. C. <b>TOBACCO</b> Q-33. Have A. B.	I did not attempt suicide during the past 12 months Yes No USE you ever tried cigarette smoking, even one or two puffs? Yes	3.3 8.1 26.5	4.6 11.5 32.2	5.0 12.6 40.1	5.9 11.7 38.4	
or nurse? A. B. C. <b>TOBACCO</b> Q-33. Have A. B. Q-34. How	I did not attempt suicide during the past 12 months Yes No USE you ever tried cigarette smoking, even one or two puffs? Yes No	3.3 8.1 26.5	4.6 11.5 32.2	5.0 12.6 40.1	5.9 11.7 38.4	
or nurse? A. B. C. <b>TOBACCO</b> Q-33. Have A. B. Q-34. How two puffs?	I did not attempt suicide during the past 12 months Yes No USE you ever tried cigarette smoking, even one or two puffs? Yes No	3.3 8.1 26.5 73.5	4.6 11.5 32.2 67.8	5.0 12.6 40.1 59.9	5.9 11.7 38.4 61.6 63.7	
or nurse? A. B. C. <b>TOBACCO</b> Q-33. Have A. B. Q-34. How two puffs? A.	I did not attempt suicide during the past 12 months Yes No USE you ever tried cigarette smoking, even one or two puffs? Yes No old were you when you first tried cigarette smoking, even one or I have never tried cigarette smoking, not even one or two puffs	3.3 8.1 26.5 73.5 74.3	4.6 11.5 32.2 67.8 68.3	5.0 12.6 40.1 59.9 60.3	5.9 11.7 38.4 61.6 63.7 4.0	
or nurse? A. B. C. <b>TOBACCO</b> Q-33. Have A. B. Q-34. How two puffs? A. B.	I did not attempt suicide during the past 12 months Yes No USE you ever tried cigarette smoking, even one or two puffs? Yes No old were you when you first tried cigarette smoking, even one or I have never tried cigarette smoking, not even one or two puffs 8 years old or younger	3.3 8.1 26.5 73.5 74.3 3.1	4.6 11.5 32.2 67.8 68.3 3.8	5.0 12.6 40.1 59.9 60.3 4.9	5.9 11.7 38.4 61.6 63.7 4.0 4.0	
or nurse? A. B. C. <b>TOBACCO</b> Q-33. Have A. B. Q-34. How two puffs? A. B. C.	I did not attempt suicide during the past 12 months Yes No USE you ever tried cigarette smoking, even one or two puffs? Yes No old were you when you first tried cigarette smoking, even one or I have never tried cigarette smoking, not even one or two puffs 8 years old or younger 9 or 10 years old	3.3 8.1 26.5 73.5 74.3 3.1 1.8	4.6 11.5 32.2 67.8 68.3 3.8 2.7	5.0 12.6 40.1 59.9 60.3 4.9 3.8	5.9 11.7 38.4 61.6 63.7 4.0 4.0 5.3	
or nurse? A. B. C. <b>TOBACCO</b> Q-33. Have A. B. Q-34. How two puffs? A. B. C. D.	I did not attempt suicide during the past 12 months Yes No USE you ever tried cigarette smoking, even one or two puffs? Yes No old were you when you first tried cigarette smoking, even one or I have never tried cigarette smoking, not even one or two puffs 8 years old or younger 9 or 10 years old 11 or 12 years old	3.3 8.1 26.5 73.5 74.3 3.1 1.8 3.1	4.6 11.5 32.2 67.8 68.3 3.8 2.7 4.5	5.0 12.6 40.1 59.9 60.3 4.9 3.8 6.4	5.9 11.7 38.4 61.6 63.7	

Товассо	USE	Perce	entage o	fstuder	nts
Question	Responses	Urban/	Class	Class	Class
Q-35. Durin	ig the past 30 days, on how many days did you smoke cigarettes?	Class AA	Α	В	С
А.	0 days	92.6	90.4	86.9	88.4
В.	1 or 2 days	3.8	3.7	5.2	4.8
С.	3 to 5 days	1.0	2.1	2.2	1.8
D.	6 to 9 days	0.6	0.8	1.3	1.1
E.	10 to 19 days	0.5	1.2	1.5	1.3
F.	20 to 29 days	0.4	0.5	0.8	0.5
G.	All 30 days	1.1	1.3	2.1	2.1
Q-36. Durin cigarettes di	ng the past 30 days, on the days you smoked, how many d you smoke per day?				
А.	I did not smoke cigarettes during the past 30 days	92.5	90.2	86.6	88.1
В.	Less than 1 cigarette per day	3.7	4.6	5.9	4.5
С.	1 cigarette per day	1.3	1.6	2.5	2.1
D.	2 to 5 cigarettes per day	1.9	2.7	3.2	3.6
E.	6 to 10 cigarettes per day	0.2	0.4	0.8	0.8
F.	11 to 20 cigarettes per day	0.2	0.3	0.2	0.2
G.	More than 20 cigarettes per day	0.2	0.2	0.8	0.7
Q-37. Have	you ever used an electronic vapor product?				
А.	Yes	59.4	57.1	54.8	54.8
В.	No	40.6	42.9	45.2	45.2
Q-38. Durin	ng the past 30 days, on how many days did you use an electronic				
vapor produ					
А.	0 days	57.4	62.2	63.8	69.3
В.	1 or 2 days	12.4	12.8	12.1	11.3
С.	3 to 5 days	6.1	5.0	5.2	4.5
D.	6 to 9 days	3.8	4.0	4.2	4.1
E.	10 to 19 days	5.5	5.5	4.7	3.8
F.	20 to 29 days	4.4	4.0	3.9	2.6
G.	All 30 days	10.4	6.5	6.1	4.4
	ng the past 30 days, on how many days did you use an electronic uct on school property?				
vapor produ	0 days	78.9	82.1	83.3	88.0
vapor produ A.				5.9	5.4
- · ·	1 or 2 days	6.2	6.4	5.9	5.1
А.		6.2 2.8	6.4 2.9	2.5	1.7
A. B.	3 to 5 days	2.8	2.9	2.5	1.7
A. B. C. D.	3 to 5 days 6 to 9 days	2.8 2.4	2.9 2.0	2.5 1.9	1.7 1.2
A. B. C.	3 to 5 days	2.8	2.9	2.5	1.7

Товассо	Use	Perce	entage o	f studer	nts
	<b>Responses</b> g the past 30 days, how did you usually get your own electronic cts? (Select only one response.)	Urban/ Class AA	Class A	Class B	Class C
А.	I did not use any electronic vapor products during the past 30 days	57.6	62.0	63.9	68.6
В.	I bought them in a store such as a convenience store, supermarket, discount store, gas station, or vape store	6.1	5.9	5.8	4.6
С.	I got them on the Internet	0.7	1.0	1.9	1.5
D.	I gave someone else money to buy them for me	8.5	7.6	6.8	5.6
E.	I borrowed them from someone else	17.7	15.4	14.3	13.1
F.	A person who can legally buy these products gave them to me	4.2	3.1	2.9	2.3
G.	I took them from a store or another person	0.4	0.4	0.3	0.5
H.	I got them some other way	4.8	4.6	4.1	3.8
	is the main reason you have used electronic vapor products? one response.)				
А.	I have never used an electronic vapor product	43.3	46.6	48.3	51.3
В.	Friend or family member used them	13.9	14.0	12.9	13.8
С.	To try to quit using other tobacco products	1.6	1.3	2.2	1.8
D.	They cost less than other tobacco products	0.8	0.7	0.7	0.8
E.	They are easier to get than other tobacco products	0.9	1.1	1.2	0.8
F.	They are less harmful than other forms of tobacco	4.9	3.6	4.3	3.1
G.	They are available in flavors, such as mint, candy, fruit, or chocolate	6.2	7.1	7.8	7.2
Н.	I used them for some other reason	28.4	25.6	22.6	21.2
tobacco, snu	,				
А.	0 days	94.3	92.1	89.5	88.3
В.	1 or 2 days	2.6	3.3	3.6	4.0
C.	3 to 5 days	0.8	1.1	1.7	1.4
D.	6 to 9 days	0.7	0.6	1.3	1.2
E.	10 to 19 days	0.6	0.7	0.9	1.1
F.	20 to 29 days	0.1	0.4	0.9	0.8
G.	All 30 days	0.9	1.8	2.1	3.2

	USE	Perce	entage o	of studer	nts
Question	Responses				
Q-43. Durin	g the past 30 days, on how many days did you smoke cigars,	Urban/	Class	Class	Class
	little cigars?	Class AA	Α	В	С
А.	0 days	91.9	91.1	90.0	90.9
В.	1 or 2 days	4.9	5.2	5.1	5.1
С.	3 to 5 days	1.5	2.1	1.9	1.8
D.	6 to 9 days	0.8	0.7	0.9	0.7
E.	10 to 19 days	0.4	0.3	0.8	0.5
F.	20 to 29 days	0.1	0.2	0.4	0.1
G.	All 30 days	0.4	0.4	0.9	0.9
products, in	g the past 12 months, did you ever try to quit using all tobacco cluding cigarettes, cigars, smokeless tobacco, shisha, or hookah l electronic vapor products?				
А.	I did not use any tobacco products during the past 12 months	65.9	68.2	65.6	67.7
В.	Yes	19.6	15.4	17.3	15.7
C.	No	14.5	16.4	17.1	16.0
ALCOHOL	AND OTHER DRUG USE				
Q-45. How a few sips?	old were you when you had your first drink of alcohol other than				
A.	I have never had a drink of alcohol other than a few sips	37.6	38.8	39.8	39.0
	· · · · ·	37.6 4.8	38.8 5.9	39.8 7.1	
А.	I have never had a drink of alcohol other than a few sips 8 years old or younger 9 or 10 years old				7.9
A. B.	8 years old or younger	4.8	5.9	7.1	7.9 5.3
A. B. C.	8 years old or younger 9 or 10 years old	4.8 3.7	5.9 4.5	7.1 4.7	7.9 5.3 8.3
A. B. C. D.	8 years old or younger 9 or 10 years old 11 or 12 years old	4.8 3.7 6.4	5.9 4.5 7.1	7.1 4.7 8.3	7.9 5.3 8.3 17.8
A. B. C. D. E.	8 years old or younger 9 or 10 years old 11 or 12 years old 13 or 14 years old 15 or 16 years old	4.8 3.7 6.4 19.2	5.9 4.5 7.1 18.7	7.1 4.7 8.3 19.5	39.0 7.9 5.3 8.3 17.8 18.4 3.3
A. B. C. D. E. F.	8 years old or younger 9 or 10 years old 11 or 12 years old 13 or 14 years old	4.8 3.7 6.4 19.2 24.2	5.9 4.5 7.1 18.7 21.3	7.1 4.7 8.3 19.5 17.6	7.9 5.3 8.3 17.8 18.4
A. B. C. D. E. F. G.	8 years old or younger 9 or 10 years old 11 or 12 years old 13 or 14 years old 15 or 16 years old 17 years old or older g the past 30 days, on how many days did you have at least one	4.8 3.7 6.4 19.2 24.2	5.9 4.5 7.1 18.7 21.3	7.1 4.7 8.3 19.5 17.6	7.9 5.3 8.3 17.8 18.4
A. B. C. D. E. F. G. Q-46. Durin drink of alco	8 years old or younger 9 or 10 years old 11 or 12 years old 13 or 14 years old 15 or 16 years old 17 years old or older g the past 30 days, on how many days did you have at least one	4.8 3.7 6.4 19.2 24.2	5.9 4.5 7.1 18.7 21.3	7.1 4.7 8.3 19.5 17.6	7.5 5.3 8.3 17.8 18.4 3.3
A. B. C. D. E. F. G. Q-46. Durin drink of alco	8 years old or younger 9 or 10 years old 11 or 12 years old 13 or 14 years old 15 or 16 years old 17 years old or older g the past 30 days, on how many days did you have at least one shol?	4.8 3.7 6.4 19.2 24.2 4.1	5.9 4.5 7.1 18.7 21.3 3.7	7.1 4.7 8.3 19.5 17.6 3.0	7.5. 5.3 17.8 18.4 3.3 69.4
A. B. C. D. E. F. G. Q-46. Durin drink of alco	8 years old or younger 9 or 10 years old 11 or 12 years old 13 or 14 years old 15 or 16 years old 17 years old or older g the past 30 days, on how many days did you have at least one hol? 0 days	4.8 3.7 6.4 19.2 24.2 4.1 62.4	5.9 4.5 7.1 18.7 21.3 3.7 66.9	7.1 4.7 8.3 19.5 17.6 3.0 67.9	7.9 5.3 8.3 17.8 18.4
A. B. C. D. E. F. G. Q-46. Durir drink of alco A. B.	8 years old or younger 9 or 10 years old 11 or 12 years old 13 or 14 years old 15 or 16 years old 17 years old or older g the past 30 days, on how many days did you have at least one ohol? 0 days 1 or 2 days	4.8 3.7 6.4 19.2 24.2 4.1 62.4 18.7 9.8	5.9 4.5 7.1 18.7 21.3 3.7 66.9 16.4 7.4	7.1 4.7 8.3 19.5 17.6 3.0 67.9 16.2 7.4	7.5. 5 17.5 18.4 3 69.4 15.6 6.5
A. B. C. D. E. F. G. Q-46. Durin drink of alco A. B. C.	8 years old or younger 9 or 10 years old 11 or 12 years old 13 or 14 years old 15 or 16 years old 17 years old or older g the past 30 days, on how many days did you have at least one hol? 0 days 1 or 2 days 3 to 5 days 6 to 9 days	4.8 3.7 6.4 19.2 24.2 4.1 62.4 18.7	5.9 4.5 7.1 18.7 21.3 3.7 66.9 16.4	7.1 4.7 8.3 19.5 17.6 3.0 67.9 16.2	7.5. 8.2 17.8 18.4 3.2 69.4 6.8 6.8 4.0
A. B. C. D. E. F. G. Q-46. Durir drink of alco A. B. C. D.	8 years old or younger 9 or 10 years old 11 or 12 years old 13 or 14 years old 15 or 16 years old 17 years old or older g the past 30 days, on how many days did you have at least one hol? 0 days 1 or 2 days 3 to 5 days	4.8 3.7 6.4 19.2 24.2 4.1 62.4 18.7 9.8 5.4	5.9 4.5 7.1 18.7 21.3 3.7 66.9 16.4 7.4 4.6	7.1 4.7 8.3 19.5 17.6 3.0 67.9 16.2 7.4 3.9	7.5. 5.3 17.8 18.4 3.3 69.4 15.8

ALCOHOL	AND OTHER DRUG USE	Perce	entage o	f studer	nts
	<b>Responses</b> g the past 30 days, on how many days did you have 4 or more				
	ohol in a row, that is, within a couple of hours (if you are female) e drinks in a row, that is, within a couple of hours (if you are	Urban/ Class AA	Class A	Class B	Class C
А.	0 days	76.9	78.4	79.5	81.5
В.	1 day	9.1	7.8	7.6	7.2
С.	2 days	5.6	5.3	4.5	3.6
D.	3 to 5 days	4.5	4.1	4.3	3.7
E.	6 to 9 days	2.2	2.4	2.2	2.1
F.	10 to 19 days	1.0	1.4	0.9	0.9
G.	20 or more days	0.7	0.6	1.0	1.0
	g the past 30 days, what is the largest number of alcoholic drinks row, that is, within a couple of hours?				
А.	I did not drink alcohol during the past 30 days	62.9	67.8	69.0	70.7
В.	1 or 2 drinks	12.6	10.7	10.1	11.3
С.	3 drinks	3.6	2.4	2.7	2.2
D.	4 drinks	3.9	3.2	2.2	3.0
E.	5 drinks	4.4	4.3	4.0	2.9
F.	6 or 7 drinks	4.8	4.6	3.6	3.5
G.	8 or 9 drinks	2.6	1.9	2.5	1.7
H.	10 or more drinks	5.2	5.1	5.9	4.7
Q-49. Durin drank?	g the past 30 days, how did you usually get the alcohol you				
А.	I did not drink alcohol during the past 30 days	62.6	66.4	68.6	70.7
В.	I bought it in a store such as a liquor store, convenience store, supermarket, discount store, or gas station	1.4	0.5	1.0	1.4
С.	I bought it at a restaurant, bar, or club	0.4	0.2	0.4	0.7
D.	I bought it at a public event such as a concert or sporting event	0.1	0.3	0.4	0.1
E.	I gave someone else money to buy it for me	9.1	7.2	7.2	5.0
F.	Someone gave it to me	14.8	13.4	12.4	12.8
G.	I took it from a store or family member	4.4	4.6	2.9	3.1
Н.	I got it some other way	7.2	7.4	7.1	6.2

		intage 0	f studer	its
Responses	Urban/	Class	Class	Class
g your life, how many times have you used marijuana?	Class AA	Α	В	С
0 times	61.8	62.8	61.8	67.4
1 or 2 times	9.1	9.0	9.8	9.4
3 to 9 times	8.0	8.2	6.3	6.4
10 to 19 times	4.1	4.7	3.8	3.0
20 to 39 times	4.2	3.9	3.8	2.5
40 to 99 times	4.4	3.4	3.8	2.9
100 or more times	8.4	8.0	10.7	8.4
old were you when you tried marijuana for the first time?				
I have never tried marijuana	61.4	62.2	60.8	67.0
8 years old or younger	1.2	1.2	2.7	2.2
9 or 10 years old	1.2	2.2	2.7	1.9
11 or 12 years old	3.5	4.1	5.8	4.2
13 or 14 years old	12.7	12.3	12.1	10.7
15 or 16 years old	16.5	14.2	13.1	11.2
17 years old or older	3.5	3.9	2.8	2.8
g the past 30 days, how many times did you use marijuana?				
0 times	77.9	79.0	79.0	84.3
1 or 2 times	8.9	8.2	6.5	4.9
3 to 9 times	4.9	4.6	4.9	3.2
10 to 19 times	2.5	2.3	2.7	2.2
20 to 39 times	1.8	1.5	2.0	1.7
40 or more times	4.0	4.4	4.9	3.7
g your life, how many times have you used synthetic marijuana?				
0 times	93.9	93.1	91.7	94.1
1 or 2 times	3.5	3.3	4.1	3.0
3 to 9 times	1.1	1.7	1.7	1.0
10 to 19 times	0.6	0.5	0.8	0.5
20 to 39 times	0.2	0.4	0.7	0.4
20 to 39 times	•			
	g your life, how many times have you used marijuana? 0 times 1 or 2 times 3 to 9 times 10 to 19 times 20 to 39 times 40 to 99 times 100 or more times 100 or more times 101 were you when you tried marijuana for the first time? I have never tried marijuana 8 years old or younger 9 or 10 years old 11 or 12 years old 13 or 14 years old 15 or 16 years old 15 or 16 years old 17 years old or older g the past 30 days, how many times did you use marijuana? 0 times 1 or 2 times 3 to 9 times 10 to 19 times 20 to 39 times 40 or more times g your life, how many times have you used synthetic marijuana? 0 times 1 or 2 times 3 to 9 times 10 to 19 times	g your life, how many times have you used marijuana?Class AA0 times61.81 or 2 times9.13 to 9 times8.010 to 19 times4.120 to 39 times4.240 to 99 times4.4100 or more times8.4old were you when you tried marijuana for the first time?1.2I have never tried marijuana61.48 years old or younger1.29 or 10 years old1.211 or 12 years old3.513 or 14 years old16.517 years old or older3.59 times4.910 to 19 times4.910 to 19 times4.910 to 19 times4.910 to 19 times2.520 to 39 times1.840 or more times4.0These share you used synthetic marijuana?010 to 19 times3.53 to 9 times1.840 or more times4.010 to 19 times3.53 to 9 times1.840 or more times4.010 to 19 times3.53 to 9 times1.110 to 19 times3.53 to 9 times1.110 to 19 times3.510 to 19 times3.5	g your life, how many times have you used marijuana?         Class AA         A           0 times         61.8         62.8           1 or 2 times         9.1         9.0           3 to 9 times         8.0         8.2           10 to 19 times         4.1         4.7           20 to 39 times         4.2         3.9           40 to 99 times         4.4         3.4           100 or more times         8.4         8.0           old were you when you tried marijuana for the first time?         Image: Class AA           11 have never tried marijuana         61.4         62.2           8 years old or younger         1.2         1.2           9 or 10 years old         1.2         2.2           11 or 10 years old         12.7         12.3           15 or 16 years old         16.5         14.2           17 years old or older         3.5         3.9           0 times         77.9         79.0           1 or 2 times         8.9         8.2           3 to 9 times         4.4         4.6           10 to 19 times         2.5         2.3           20 to 39 times         1.8         1.5           40 or more times         4.0         4	gyour life, how many times have you used marijuana?         Class AA         A         B           0 times         61.8         62.8         61.8           1 or 2 times         9.1         9.0         9.8           3 to 9 times         8.0         8.2         6.3           10 to 19 times         4.1         4.7         3.8           20 to 39 times         4.2         3.9         3.8           40 to 99 times         4.4         3.4         3.8           100 or more times         4.4         3.4         3.8           100 or more times         61.4         62.2         60.8           8 years old or younger         1.2         1.2         2.7           9 or 10 years old         1.2         2.2         2.7           11 or 12 years old         3.5         4.1         5.8           13 or 14 years old         1.2         1.2         1.2           15 or 16 years old         16.5         14.2         13.1           17 years old or older         3.5         3.9         2.8           9 times         77.9         79.0         79.0           1 or 2 times         8.9         8.2         6.5           3 to 9 times

ALCOHOL	AND OTHER DRUG USE	Perce	entage o	f studer	nts
Question	Responses				
	ng your life, how many times have you taken prescription pain		-	-	-
	thout a doctor's prescription or differently than how a doctor	Urban/	Class	Class	Class
told you to u		Class AA	Α	В	С
А.	0 times	88.2	85.9	85.7	86.5
В.	1 or 2 times	6.7	6.8	6.4	5.8
С.	3 to 9 times	2.7	3.2	3.9	3.9
D.	10 to 19 times	1.3	1.6	1.5	1.9
E.	20 to 39 times	0.3	1.1	0.9	0.9
F.	40 or more times	0.8	1.4	1.6	1.0
		1	-		
	ng your life, how many times have you used any form of cocaine, owder, crack, or freebase?				
A.	0 times	95.9	95.6	94.9	96.4
В.	1 or 2 times	2.4	2.5	2.3	1.7
C.	3 to 9 times	0.9	0.7	1.3	0.8
D.	10 to 19 times	0.3	0.3	0.4	0.4
E.	20 to 39 times	0.2	0.3	0.1	0.1
F.	40 or more times	0.3	0.6	1.0	0.6
		1			
	ng your life, how many times have you sniffed glue, breathed the aerosol spray cans, or inhaled any paints or sprays to get high?				
А.	0 times	93.1	91.4	90.6	89.9
В.	1 or 2 times	4.1	4.3	5.0	5.9
С.	3 to 9 times	1.6	2.1	1.7	2.1
D.	10 to 19 times	0.5	1.0	1.0	0.6
E.	20 to 39 times	0.3	0.3	0.5	0.6
F.	40 or more times	0.4	0.9	1.2	0.9
1.	to or more unles	0.4	0.7	1.2	0.7
	ng your life, how many times have you used heroin (also called , or China White)?				
А.	0 times	98.5	98.2	97.5	98.2
В.	1 or 2 times	0.6	0.7	0.8	0.8
C.	3 to 9 times	0.2	0.3	0.5	0.3
	10 to 19 times	0.1	0.3	0.3	0.1
D.	10 to 19 times				
D. E.	20 to 39 times	0.2	0.2	0.1	0.1

	AND OTHER DRUG USE	Perce	entage o	f studer	nts
Question	Responses				
Q-58. Durin	g your life, how many times have you used methamphetamines	Urban/	Class	Class	Class
	peed, crystal meth, crank, ice, or meth)?	Class AA	Α	В	С
А.	0 times	98.0	98.2	97.5	98.2
В.	1 or 2 times	1.1	0.7	0.8	0.8
С.	3 to 9 times	0.1	0.3	0.5	0.3
D.	10 to 19 times	0.3	0.3	0.3	0.1
E.	20 to 39 times	0.1	0.2	0.1	0.1
F.	40 or more times	0.4	0.3	0.8	0.5
Q-59. Durin MDMA)?	g your life, how many times have you used ecstasy (also called				
А.	0 times	96.0	96.2	95.2	96.6
В.	1 or 2 times	2.7	2.3	2.4	2.2
C.	3 to 9 times	0.7	0.7	1.0	0.5
D.	10 to 19 times	0.2	0.2	0.5	0.1
E.	20 to 39 times	0.1	0.2	0.2	0.1
F.	40 or more times	0.3	0.4	0.7	0.5
	g your life, how many times have you taken steroid pills or shots ctor's prescription?				
А.	0 times	98.3	97.9	97.2	98.3
В.	1 or 2 times	0.8	0.8	0.9	
C.	3 to 9 times	0.2			0.7
D	5 to 7 times	0.3	0.6	0.6	0.7
D.	10 to 19 times	0.3	0.6		
D. E.				0.6	0.3
	10 to 19 times	0.2	0.3	0.6 0.2	0.3 0.0
E.	10 to 19 times 20 to 39 times	0.2	0.3 0.1	0.6 0.2 0.1	0.3 0.0 0.2
E. F. Q-61. Durin	10 to 19 times 20 to 39 times	0.2	0.3 0.1	0.6 0.2 0.1	0.3 0.0 0.2
E. F. Q-61. Durin	10 to 19 times         20 to 39 times         40 or more times         g your life, how many times have you used a needle to inject any	0.2	0.3 0.1	0.6 0.2 0.1	0.3 0.0 0.2
E. F. Q-61. Durin illegal drug in	10 to 19 times         20 to 39 times         40 or more times         g your life, how many times have you used a needle to inject any nto your body?	0.2 0.1 0.2	0.3 0.1 0.2	0.6 0.2 0.1 0.8	0.3 0.0 0.2 0.3
E. F. Q-61. Durin illegal drug in A.	10 to 19 times         20 to 39 times         40 or more times         g your life, how many times have you used a needle to inject any nto your body?         0 times	0.2 0.1 0.2 98.9	0.3 0.1 0.2 98.0	0.6 0.2 0.1 0.8 98.0	0.3 0.0 0.2 0.3 98.0
E. F. Q-61. Durin illegal drug in A. B.	10 to 19 times         20 to 39 times         40 or more times         g your life, how many times have you used a needle to inject any nto your body?         0 times         1 time	0.2 0.1 0.2 98.9 0.7	0.3 0.1 0.2 98.0 1.2	0.6 0.2 0.1 0.8 98.0 0.9	0.3 0.0 0.2 0.3 98.0 1.3
E. F. Q-61. Durin illegal drug i A. B. C. Q-62. Durin	10 to 19 times         20 to 39 times         40 or more times         g your life, how many times have you used a needle to inject any nto your body?         0 times         1 time	0.2 0.1 0.2 98.9 0.7	0.3 0.1 0.2 98.0 1.2	0.6 0.2 0.1 0.8 98.0 0.9	0.3 0.0 0.2 0.3 98.0 1.3
E. F. Q-61. Durin illegal drug i A. B. C. Q-62. Durin	10 to 19 times         20 to 39 times         40 or more times         g your life, how many times have you used a needle to inject any nto your body?         0 times         1 time         2 or more times         g the past 12 months, has anyone offered, sold, or given you an	0.2 0.1 0.2 98.9 0.7	0.3 0.1 0.2 98.0 1.2	0.6 0.2 0.1 0.8 98.0 0.9	0.3 0.0 0.2 0.3 98.0 1.3

SEXUAL B Pregnan	EHAVIORS THAT CONTRIBUTE TO UNINTENDED CY /STDS	Perce	entage o	f studer	nts
Question		Urban/	Class	Class	Class
-	you ever had sexual intercourse?	Class AA	Α	В	С
А.	Yes	42.7	47.3	47.8	46.2
В.	No	57.3	52.7	52.2	53.8
Q-64. How	old were you when you had sexual intercourse for the first time?				
А.	I have never had sexual intercourse	58.4	53.9	53.4	55.7
В.	11 years old or younger	2.5	2.7	3.0	3.5
С.	12 years old	1.1	1.6	1.8	1.8
D.	13 years old	2.7	3.0	4.8	4.2
E.	14 years old	7.6	11.7	10.6	9.5
F.	15 years old	12.7	14.1	13.3	12.1
G.	16 years old	10.6	9.2	9.2	9.4
H.	17 years old or older	4.4	3.8	3.9	3.8
Q-65. Durin intercourse?	g your life, with how many people have you had sexual				
А.	I have never had sexual intercourse	59.1	54.4	54.3	56.2
В.	1 person	17.3	18.4	17.5	16.5
С.	2 people	7.7	9.2	8.4	8.0
D.	3 people	4.8	5.3	6.2	6.4
E.	4 people	3.4	3.0	3.7	3.4
F.	5 people	2.1	2.2	2.7	2.2
G.	6 or more people	5.6	7.5	7.2	6.7
Q-66. Durin intercourse?	g the past 3 months, with how many people did you have sexual				
А.	I have never had sexual intercourse	58.9	54.6	54.1	56.9
В.	I have had sexual intercourse, but not during the past 3 months	11.6	12.5	14.1	14.4
С.	1 person	22.9	25.4	24.2	22.0
D.	2 people	3.7	3.9	4.1	3.4
E.	3 people	1.5	1.7	1.8	1.1
F.	4 people	0.5	0.6	0.5	0.6
G.	5 people	0.2	0.3	0.4	0.4
	6 or more people	0.7			

	EHAVIORS THAT CONTRIBUTE TO UNINTENDED CY /STDS	Perce	entage o	f studer	nts
Question					
-	ou drink alcohol or use drugs before you had sexual intercourse	Urban/	Class	Class	Class
the last time		Class AA	Α	В	С
А.	I have never had sexual intercourse	58.4	53.9	52.9	55.
В.	Yes	8.4	8.0	9.9	8.
C.	No	33.2	38.1	37.2	35.
0-68. The l	ast time you had sexual intercourse, did you or your partner use a				
condom?					
А.	I have never had sexual intercourse	58.9	54.7	54.4	56.
B.	3. Yes	23.6	25.1	26.7	26.
C.	No	17.5	20.2	18.9	17.
	ast time you had sexual intercourse, what one method did you or : use to prevent pregnancy? (Select only one response.)				
<u>your partiter</u> A.	I have never had sexual intercourse	58.8	54.6	54.1	56.
B.	No method was used to prevent pregnancy	3.9	4.1	5.8	4.
<u>С.</u>	Birth control pills	9.8	11.2	9.8	9.
D.	Condoms	15.4	18.1	20.0	19.
E.	An IUD (such as Mirena or ParaGard) or implant (such as Implanon or Nexplanon)	4.6	4.8	3.1	2.
F.	A shot (such as Depo-Provera), patch (such as Ortho Evra), or birth control ring (such as NuvaRing)	2.2	2.3	2.3	1.
G.	Withdrawal or some other method	3.4	3.7	3.4	3.
H.	Not sure	1.9	1.2	1.5	1.
DIETARY	BEHAVIORS AND NUTRITION				
	do you describe your weight?				
A.	Very underweight	2.9	2.7	3.7	3.
В.	Slightly underweight	15.4	14.3	13.3	13.
С.	About the right weight	53.5	51.6	51.0	52.
D.	Slightly overweight	23.5	26.0	27.0	26.
E.	Very overweight	4.7	5.4	5.0	4.
		•			
Q-71. Whicl	h of the following are you trying to do about your weight?				
А.	Lose weight	39.2	43.4	43.7	40.
В.	Gain weight	20.5	18.8	18.0	16.
С.	Stay the same weight	17.4	16.1	16.2	17.

DIETARY	BEHAVIORS AND NUTRITION	Perce	entage o	f studer	nts
Question	Responses				
	g the past 7 days, how many times did you drink 100% fruit			~	
	s orange juice, apple juice, or grape juice? (Do not count punch,	Urban/	Class	Class	Class
Kool-Aid, sp	ports drinks, or other fruit-flavored drinks.)	Class AA	A	B	С
А.	I did not drink 100% fruit juice during the past 7 days	34.1	31.5	27.8	26.3
В.	1 to 3 times during the past 7 days	41.8	43.6	42.4	44.1
С.	4 to 6 times during the past 7 days	12.6	13.3	14.4	15.0
D.	1 time per day	5.1	4.0	5.9	5.9
E.	2 times per day	3.3	3.6	4.2	4.5
F.	3 times per day	1.4	1.9	1.8	1.4
G.	4 or more times per day	1.7	2.1	3.5	2.8
O 73 Durin	g the past 7 days, how many times did you eat fruit? (Do not				
count fruit j					
А.	I did not eat fruit during the past 7 days	10.2	10.9	12.1	11.0
В.	1 to 3 times during the past 7 days	32.2	36.4	36.0	37.0
С.	4 to 6 times during the past 7 days	23.5	23.1	24.3	25.7
D.	1 time per day	12.3	10.7	11.1	10.0
E.	2 times per day	13.2	11.1	9.6	9.8
F.	3 times per day	5.1	3.6	3.0	2.9
G.	4 or more times per day	3.5	4.2	3.9	3.6
Q-74. Durin	g the past 7 days, how many times did you eat green salad?				
А.	I did not eat green salad during the past 7 days	35.3	31.0	34.0	33.4
В.	1 to 3 times during the past 7 days	41.2	47.2	41.0	42.7
С.	4 to 6 times during the past 7 days	14.5	12.7	13.7	13.4
D.	1 time per day	5.8	5.5	7.4	6.5
E.	2 times per day	1.9	1.7	1.9	2.2
F.	3 times per day	0.5	0.5	0.6	0.5
G.	4 or more times per day	0.8	1.4	1.4	1.3
	g the past 7 days, how many times did you eat potatoes? (Do not 1 fries, fried potatoes, or potato chips,)				
А.	I did not eat potatoes during the past 7 days	32.3	32.4	30.4	27.2
В.	1 to 3 times during the past 7 days	52.4	50.9	50.2	51.8
<u>.</u> С.	4 to 6 times during the past 7 days	11.2	10.9	12.2	13.6
D.	1 time per day	2.1	2.7	3.8	4.0
<u> </u>	2 times per day	0.8	1.5	1.2	1.4
E. F.	3 times per day	0.4	0.4	0.7	0.7
<u>г.</u> G.	4 or more times per day	0.4	1.2	1.5	1.3
G.	+ or more times per day	0.0	1.2	1.5	1.3

DIETARY	BEHAVIORS AND NUTRITION	Perce	intage 0	f studer	its
Question	Responses	Urban/	Class	Class	Class
Q-76. Durin	g the past 7 days, how many times did you eat carrots?	Class AA	Α	В	С
А.	I did not eat carrots during the past 7 days	43.1	42.4	47.4	47.0
В.	1 to 3 times during the past 7 days	40.2	41.5	37.8	38.6
С.	4 to 6 times during the past 7 days	9.4	9.5	8.4	8.6
D.	1 time per day	4.2	3.7	3.4	3.2
E.	2 times per day	1.9	1.7	1.2	1.2
F.	3 times per day	0.4	0.3	0.5	0.4
G.	4 or more times per day	0.8	0.9	1.3	1.0
-	ng the past 7 days, how many times did you eat other vegetables? Int green salad, potatoes, or carrots.)				
А.	I did not eat other vegetables during the past 7 days	16.2	16.0	18.7	18.3
В.	1 to 3 times during the past 7 days	39.4	41.2	40.1	39.0
C.	4 to 6 times during the past 7 days	23.1	22.8	23.1	23.2
D.	1 time per day	10.6	9.9	9.3	9.7
E.	2 times per day	7.3	6.0	5.3	6.8
	3 times per day	1.8	2.0	1.3	1.3
F.	5 times per day	1.0	2.0	1.5	
G.	4 or more times per day	1.6	2.1	2.2	1.7
G. Q-78. Durir	4 or more times per day ag the past 7 days, how many times did you drink a can, bottle, or a or pop, such as Coke, Pepsi, or Sprite? (Do not count diet soda	1.6	2.1	2.2	
G. Q-78. Durir glass of soda or diet pop.) A.	4 or more times per day ag the past 7 days, how many times did you drink a can, bottle, or a or pop, such as Coke, Pepsi, or Sprite? (Do not count diet soda I did not drink soda or pop during the past 7 days	1.6	2.1	2.2 26.5	25.6
G. Q-78. Durin glass of soda or diet pop.) A. B.	4 or more times per day ag the past 7 days, how many times did you drink a can, bottle, or a or pop, such as Coke, Pepsi, or Sprite? (Do not count diet soda I did not drink soda or pop during the past 7 days 1 to 3 times during the past 7 days	1.6 30.0 40.4	2.1 27.3 44.6	2.2 26.5 41.7	25.6 41.7
G. Q-78. Durin glass of soda or diet pop.) A. B. C.	4 or more times per day g the past 7 days, how many times did you drink a can, bottle, or a or pop, such as Coke, Pepsi, or Sprite? (Do not count diet soda I did not drink soda or pop during the past 7 days 1 to 3 times during the past 7 days 4 to 6 times during the past 7 days	1.6 30.0 40.4 16.9	2.1 27.3 44.6 15.7	2.2 26.5 41.7 17.1	25.6 41.7 16.8
G. Q-78. Durin glass of soda or diet pop.) A. B. C. D.	4 or more times per day g the past 7 days, how many times did you drink a can, bottle, or a or pop, such as Coke, Pepsi, or Sprite? (Do not count diet soda I did not drink soda or pop during the past 7 days 1 to 3 times during the past 7 days 4 to 6 times during the past 7 days 1 time per day	1.6 30.0 40.4 16.9 6.7	2.1 27.3 44.6 15.7 5.3	2.2 26.5 41.7 17.1 6.4	25.6 41.7 16.8 7.5
G. Q-78. Durin glass of soda or diet pop.) A. B. C. D. E.	4 or more times per day g the past 7 days, how many times did you drink a can, bottle, or a or pop, such as Coke, Pepsi, or Sprite? (Do not count diet soda I did not drink soda or pop during the past 7 days 1 to 3 times during the past 7 days 4 to 6 times during the past 7 days 1 time per day 2 times per day	1.6 30.0 40.4 16.9 6.7 3.3	2.1 27.3 44.6 15.7 5.3 4.1	2.2 26.5 41.7 17.1 6.4 4.0	25.6 41.7 16.8 7.5 4.3
G. Q-78. Durir glass of soda or diet pop.) A. B. C. D. E. F.	4 or more times per day ag the past 7 days, how many times did you drink a can, bottle, or a or pop, such as Coke, Pepsi, or Sprite? (Do not count diet soda I did not drink soda or pop during the past 7 days 1 to 3 times during the past 7 days 4 to 6 times during the past 7 days 1 time per day 2 times per day 3 times per day	1.6 30.0 40.4 16.9 6.7 3.3 1.1	2.1 27.3 44.6 15.7 5.3 4.1 1.0	2.2 26.5 41.7 17.1 6.4 4.0 1.7	25.6 41.7 16.8 7.5 4.3 1.6
G. Q-78. Durin glass of soda or diet pop.) A. B. C. D. E.	4 or more times per day g the past 7 days, how many times did you drink a can, bottle, or a or pop, such as Coke, Pepsi, or Sprite? (Do not count diet soda I did not drink soda or pop during the past 7 days 1 to 3 times during the past 7 days 4 to 6 times during the past 7 days 1 time per day 2 times per day	1.6 30.0 40.4 16.9 6.7 3.3	2.1 27.3 44.6 15.7 5.3 4.1	2.2 26.5 41.7 17.1 6.4 4.0	25.6 41.7 16.8
G. Q-78. Durin glass of soda or diet pop.) A. B. C. D. E. F. G. Q-79. Durin (Count the r	<ul> <li>4 or more times per day</li> <li>4 or more times per day</li> <li>ag the past 7 days, how many times did you drink a can, bottle, or a or pop, such as Coke, Pepsi, or Sprite? (Do not count diet soda</li> <li>I did not drink soda or pop during the past 7 days</li> <li>1 to 3 times during the past 7 days</li> <li>4 to 6 times during the past 7 days</li> <li>1 time per day</li> <li>2 times per day</li> <li>3 times per day</li> <li>4 or more times per day</li> <li>g the past 7 days, how many glasses of milk did you drink? milk you drank in a glass or cup, from a carton, or with cereal. alf pint of milk served at school as equal to one glass.)</li> </ul>	1.6 30.0 40.4 16.9 6.7 3.3 1.1 1.6	2.1 27.3 44.6 15.7 5.3 4.1 1.0	2.2 26.5 41.7 17.1 6.4 4.0 1.7	25.6 41.7 16.8 7.5 4.3 1.6
G. Q-78. Durin glass of soda or diet pop.) A. B. C. D. E. F. G. Q-79. Durin (Count the r	<ul> <li>4 or more times per day</li> <li>a or more times per day, how many times did you drink a can, bottle, or a or pop, such as Coke, Pepsi, or Sprite? (Do not count diet soda</li> <li>I did not drink soda or pop during the past 7 days</li> <li>1 to 3 times during the past 7 days</li> <li>4 to 6 times during the past 7 days</li> <li>1 time per day</li> <li>2 times per day</li> <li>3 times per day</li> <li>4 or more times per day</li> <li>g the past 7 days, how many glasses of milk did you drink?</li> <li>milk you drank in a glass or cup, from a carton, or with cereal.</li> </ul>	1.6 30.0 40.4 16.9 6.7 3.3 1.1	2.1 27.3 44.6 15.7 5.3 4.1 1.0	2.2 26.5 41.7 17.1 6.4 4.0 1.7	25.6 41.7 16.8 7.5 4.3 1.6 2.5
G. Q-78. Durir glass of soda or diet pop.) A. B. C. D. E. F. G. Q-79. Durir (Count the h	<ul> <li>4 or more times per day</li> <li>4 or more times per day</li> <li>ag the past 7 days, how many times did you drink a can, bottle, or a or pop, such as Coke, Pepsi, or Sprite? (Do not count diet soda</li> <li>I did not drink soda or pop during the past 7 days</li> <li>1 to 3 times during the past 7 days</li> <li>4 to 6 times during the past 7 days</li> <li>1 time per day</li> <li>2 times per day</li> <li>3 times per day</li> <li>4 or more times per day</li> <li>g the past 7 days, how many glasses of milk did you drink? milk you drank in a glass or cup, from a carton, or with cereal. alf pint of milk served at school as equal to one glass.)</li> </ul>	1.6 30.0 40.4 16.9 6.7 3.3 1.1 1.6	2.1 27.3 44.6 15.7 5.3 4.1 1.0 2.0	2.2 26.5 41.7 17.1 6.4 4.0 1.7 2.6	25.6 41.7 16.8 7.5 4.3 1.6 2.5 17.9
G. Q-78. Durir glass of soda or diet pop.) A. B. C. D. E. F. G. Q-79. Durir (Count the h A.	4 or more times per day g the past 7 days, how many times did you drink a can, bottle, or a or pop, such as Coke, Pepsi, or Sprite? (Do not count diet soda I did not drink soda or pop during the past 7 days 1 to 3 times during the past 7 days 4 to 6 times during the past 7 days 1 time per day 2 times per day 3 times per day 4 or more times per day g the past 7 days, how many glasses of milk did you drink? milk you drank in a glass or cup, from a carton, or with cereal. alf pint of milk served at school as equal to one glass.) I did not drink milk during the past 7 days	1.6 30.0 40.4 16.9 6.7 3.3 1.1 1.6 23.5	2.1 27.3 44.6 15.7 5.3 4.1 1.0 2.0 21.6	2.2 26.5 41.7 17.1 6.4 4.0 1.7 2.6 21.8	25.6 41.7 16.8 7.5 4.3 1.6 2.5 17.9 24.6
G. Q-78. Durin glass of soda or diet pop.) A. B. C. D. E. F. G. Q-79. Durin (Count the n Count the h A. B.	4 or more times per day g the past 7 days, how many times did you drink a can, bottle, or a or pop, such as Coke, Pepsi, or Sprite? (Do not count diet soda I did not drink soda or pop during the past 7 days 1 to 3 times during the past 7 days 4 to 6 times during the past 7 days 1 time per day 2 times per day 3 times per day 4 or more times per day g the past 7 days, how many glasses of milk did you drink? milk you drank in a glass or cup, from a carton, or with cereal. alf pint of milk served at school as equal to one glass.) I did not drink milk during the past 7 days 1 to 3 times during the past 7 days	1.6           30.0           40.4           16.9           6.7           3.3           1.1           1.6           23.5           27.0	2.1 27.3 44.6 15.7 5.3 4.1 1.0 2.0 21.6 28.6	2.2 26.5 41.7 17.1 6.4 4.0 1.7 2.6 21.8 26.4	25.6 41.7 16.8 7.5 4.3 1.6 2.5 17.9 24.6 18.6
G. Q-78. Durir glass of soda or diet pop.) A. B. C. D. E. F. G. Q-79. Durir (Count the h Count the h A. B. C. C.	4 or more times per day g the past 7 days, how many times did you drink a can, bottle, or a or pop, such as Coke, Pepsi, or Sprite? (Do not count diet soda I did not drink soda or pop during the past 7 days 1 to 3 times during the past 7 days 4 to 6 times during the past 7 days 1 time per day 2 times per day 3 times per day 4 or more times per day g the past 7 days, how many glasses of milk did you drink? milk you drank in a glass or cup, from a carton, or with cereal. alf pint of milk served at school as equal to one glass.) I did not drink milk during the past 7 days 1 to 3 times during the past 7 days 4 to 6 times during the past 7 days 4 to 6 times during the past 7 days 4 to 6 times during the past 7 days	1.6           30.0           40.4           16.9           6.7           3.3           1.1           1.6           23.5           27.0           16.7	2.1 27.3 44.6 15.7 5.3 4.1 1.0 2.0 21.6 28.6 17.3	2.2 26.5 41.7 17.1 6.4 4.0 1.7 2.6 21.8 26.4 18.0	25.6 41.7 16.8 7.5 4.3 1.6 2.5 17.9 24.6 18.6 12.8
G. Q-78. Durir glass of soda or diet pop.) A. B. C. D. E. F. G. Q-79. Durir (Count the h A. B. C. B. C. D. C. D. C. D. C. C. C. C. C. C. C. C. C. C. C. C. C.	4 or more times per day g the past 7 days, how many times did you drink a can, bottle, or a or pop, such as Coke, Pepsi, or Sprite? (Do not count diet soda I did not drink soda or pop during the past 7 days 1 to 3 times during the past 7 days 4 to 6 times during the past 7 days 1 time per day 2 times per day 3 times per day 4 or more times per day g the past 7 days, how many glasses of milk did you drink? milk you drank in a glass or cup, from a carton, or with cereal. alf pint of milk served at school as equal to one glass.) I did not drink milk during the past 7 days 1 to 3 times during the past 7 days 4 to 6 times during the past 7 days 1 to 3 times during the past 7 days 4 to 6 times during the past 7 days 1 time per day	1.6           30.0           40.4           16.9           6.7           3.3           1.1           1.6           23.5           27.0           16.7           12.6	2.1 27.3 44.6 15.7 5.3 4.1 1.0 2.0 21.6 28.6 17.3 10.8	2.2 26.5 41.7 17.1 6.4 4.0 1.7 2.6 21.8 26.4 18.0 10.9	25.6 41.7 16.8 7.5 4.3 1.6 2.5 17.9 24.6

DIETARY	BEHAVIORS AND NUTRITION	Perce	entage o	f studen	its
Question	<b>Responses</b> ag the past 7 days, how many times did you drink a can, bottle, or				
	nergy drink, such as Red Bull or Jolt? (Do not count diet or	Urban/	Class	Class	Class
	s such as Gatorade or PowerAde.)	Class AA	Α	В	С
А.	I did not drink energy drinks during the past 7 days	76.0	70.7	67.3	67.7
В.	1 to 3 times during the past 7 days	16.7	21.4	22.2	22.2
C.	4 to 6 times during the past 7 days	3.5	3.7	5.1	5.1
D.	1 time per day	1.9	1.4	2.3	1.8
E.	2 times per day	0.8	1.4	1.4	1.4
F.	3 times per day	0.4	0.4	0.5	0.4
G.	4 or more times per day	0.7	1.0	1.2	1.4
Q-81. Durin	g the past 7 days, on how many days did you eat breakfast?				
А.	0 days	12.8	10.6	11.7	10.2
В.	1 day	6.1	7.3	6.5	5.6
С.	2 days	8.4	8.3	8.1	6.3
D.	3 days	10.6	11.6	8.8	7.5
E.	4 days	12.0	10.2	10.6	9.8
F.	5 days	15.8	16.8	15.7	14.7
G.	6 days	10.3	9.9	11.1	15.0
Н.	7 days	24.0	25.3	27.5	30.9
PHYSICAL	ACTIVITY				
for a total of any kind of	ng the past 7 days, on how many days were you physically active of at least 60 minutes per day? (Add up all the time you spent in physical activity that increased your heart rate and made you d some of the time.)				
А.	0 days	12.8	10.6	11.7	10.2
В.	1 day	6.1	7.3	6.5	5.6
C.	2 days	8.4	8.3	8.1	6.3
D.	3 days	10.6	11.6	8.8	7.5
E.	4 days	11.9	10.2	10.6	9.8
F.	5 days	15.9	16.8	15.7	14.7
G.	6 days	10.3	9.9	11.1	15.0
0.					

PHYSICAL	ACTIVITY	Perce	entage o	f studer	its
Question	Responses	Urban/	Class	Class	Class
Q-83. On at	n average school day, how many hours do you watch TV?	Class AA	Α	В	С
А.	I do not watch TV on an average school day	22.7	23.8	23.4	21.4
В.	Less than 1 hour per day	22.1	22.8	21.8	22.8
С.	1 hour per day	17.6	15.9	15.9	17.4
D.	2 hours per day	19.0	19.3	18.2	18.5
E.	3 hours per day	10.1	10.7	11.0	11.0
F.	4 hours per day	4.7	3.5	5.0	3.9
G.	5 or more hours per day	3.8	4.0	4.7	5.0
computer ga (Count time	n average school day, how many hours do you play video or ames or use a computer for something that is not school work? spent playing games, watching videos, texting, or using social our smartphone, computer, Xbox, PlayStation, iPad, or other				
А.	I do not play video or computer games or use a computer for something that is not school work	21.9	23.3	22.8	23.5
В.	Less than 1 hour per day	14.2	14.1	14.6	14.4
С.	1 hour per day	12.1	11.5	11.3	10.7
D.	2 hours per day	17.0	14.1	15.0	15.2
E.	3 hours per day	12.9	14.7	12.7	13.6
F.	4 hours per day	9.0	9.0	9.1	8.3
G.	5 or more hours per day	12.9	13.3	14.5	14.3
	average week when you are in school, on how many days do you al education (PE) classes?				
А.	0 days	47.6	37.6	38.0	36.9
В.	1 day	2.6	1.7	2.0	2.1
С.	2 days	4.6	4.6	2.6	5.0
D.	3 days	14.1	15.5	5.8	5.7
E.	4 days	3.5	4.0	6.7	16.5
F.	5 days	27.6	36.6	44.9	33.8
		T	1	0	
Q-86. Durin	g the past 12 months, on how many sports teams did you play?				
А.	0 teams	38.3	35.3	33.7	26.4
В.	1 team	24.0	23.9	22.8	24.9
	2 tooms	21.0	21.7	21.4	21.2
C.	2 teams	21.0	21.7	21.4	21.2

OTHER H	EALTH-RELATED TOPICS	Perce	entage o	f studer	nts
Question	Responses				
Q-87. Durin	g the past 12 months, how many times did you have a	Urban/	Class	Class	Class
concussion f	from playing a sport or being physically active?	Class AA	Α	В	С
А.	0 times	83.7	81.5	82.0	81.2
В.	1 time	10.9	12.7	11.5	11.5
С.	2 times	2.9	3.1	3.7	3.6
D.	3 times	1.0	1.0	1.2	1.5
E.	4 or more times	1.5	1.7	1.6	2.2
	was the last time you saw a dentist for a check-up, exam, teeth other dental work?				
А.	During the past 12 months	80.7	78.7	72.0	71.4
В.	Between 12 and 24 months ago	8.5	8.2	10.2	10.9
C.	More than 24 months ago	3.5	4.7	4.8	6.2
D.	Never	0.8	1.1	1.8	1.7
E.	Not sure	6.5	7.3	11.2	9.8
Q-89. Has a	doctor or nurse ever told you that you have asthma?				
А.	Yes	21.2	21.7	23.0	22.2
В.	No	74.4	73.0	71.1	71.8
С.	Not sure	4.4	5.3	5.9	6.0
Q-90. On ar	a average school night, how many hours of sleep do you get?				
А.	4 or less hours	6.8	6.8	8.5	8.8
В.	5 hours	10.7	10.6	10.8	10.2
С.	6 hours	24.4	20.2	19.8	18.3
D.	7 hours	30.5	30.4	29.8	30.2
E.	8 hours	22.4	23.4	24.0	24.0
F.	9 hours	4.3	7.3	5.3	6.8
G.	10 or more hours	0.9	1.3	1.8	1.7
Q-91. Durin	g the past 30 days, where did you usually sleep?				
А.	In my parent's or guardian's home	96.2	94.8	93.5	94.3
В.	In the home of a friend, family member, or other person because I had to leave my home or my parent or guardian cannot afford housing	1.6	2.3	2.9	3.0
С.	In a shelter or emergency housing	0.3	0.6	0.8	0.8
D.	In a motel or hotel	0.3	0.6	0.5	0.4
E.	In a car, park, campground, or other public place	0.5	0.3	0.3	0.2
F.	I do not have a usual place to sleep	0.4	0.4	0.8	0.6
G.	Somewhere else	0.7	1.0	1.2	0.7

OTHER H	EALTH-RELATED TOPICS	Perce	entage o	f studen	nts
Question	Responses				_
•	ng the past 12 months, how would you describe your grades in	Urban/	Class	Class	Class
school?	1	Class AA	Α	В	С
А.	Mostly A's	50.5	47.1	40.4	47.8
В.	Mostly B's	30.5	29.6	32.9	32.1
С.	Mostly C's	12.7	14.9	15.8	12.3
D.	Mostly D's	2.9	3.0	3.7	2.5
E.	Mostly F's	1.0	1.5	2.1	1.2
F.	None of these grades	0.4	0.4	0.5	0.5
G.	Not sure	2.0	3.5	4.6	3.6
	· · · · · · · · · · · · · · · · · · ·				
0.00 D .			[		
	ng the past 12 months, how many times did you use an indoor ice such as a sunlamp, sunbed, or tanning booth? (Do not count ray-on tan.)				
tanning devi	ice such as a sunlamp, sunbed, or tanning booth? (Do not count	94.0	93.7	93.8	94.3
tanning devi getting a spr	ice such as a sunlamp, sunbed, or tanning booth? (Do not count ray-on tan.)	94.0 2.7	93.7 2.5	93.8 2.7	94.3 2.5
tanning devi getting a spr A.	ice such as a sunlamp, sunbed, or tanning booth? (Do not count ray-on tan.) 0 times				
tanning devi getting a spr A. B.	ice such as a sunlamp, sunbed, or tanning booth? (Do not count ray-on tan.) 0 times 1 or 2 times	2.7	2.5	2.7	2.5 1.5
tanning devi getting a spr A. B. C.	ice such as a sunlamp, sunbed, or tanning booth? (Do not count ray-on tan.) 0 times 1 or 2 times 3 to 9 times	2.7 1.8	2.5 1.7	2.7 1.8	2.5 1.5 0.8
tanning devi getting a spr A. B. C. D.	ice such as a sunlamp, sunbed, or tanning booth? (Do not count ray-on tan.) 0 times 1 or 2 times 3 to 9 times 10 to 19 times	2.7 1.8 0.9	2.5 1.7 1.2	2.7 1.8 0.8	2.5 1.5 0.8 0.4
tanning devi getting a spr A. B. C. D. E.	ice such as a sunlamp, sunbed, or tanning booth? (Do not count ray-on tan.) 0 times 1 or 2 times 3 to 9 times 10 to 19 times 20 to 39 times	2.7 1.8 0.9 0.3	2.5 1.7 1.2 0.4	2.7 1.8 0.8 0.5	2.5 1.5 0.8 0.4
tanning devi getting a spr A. B. C. D. E. F. Q-94. during	ice such as a sunlamp, sunbed, or tanning booth? (Do not count ray-on tan.) 0 times 1 or 2 times 3 to 9 times 10 to 19 times 20 to 39 times	2.7 1.8 0.9 0.3	2.5 1.7 1.2 0.4	2.7 1.8 0.8 0.5	2.5
tanning devi getting a spr A. B. C. D. E. F. Q-94. during	ice such as a sunlamp, sunbed, or tanning booth? (Do not count ray-on tan.) 0 times 1 or 2 times 3 to 9 times 10 to 19 times 20 to 39 times 40 or more times g the past 12 months, did you receive help from a resource	2.7 1.8 0.9 0.3	2.5 1.7 1.2 0.4	2.7 1.8 0.8 0.5	2.5 1.5 0.8 0.4

## Montana Youth Risk Behavior Survey www.opi.mt.gov/yrbs

This document was supported by Cooperative Agreement No. 1U87PS004124 from the U.S. Centers for Disease Control and Prevention (CDC). Its contents are solely the responsibility of the authors and do not necessarily represent the views of the CDC.