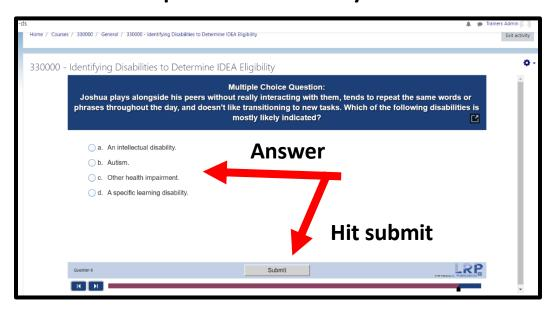


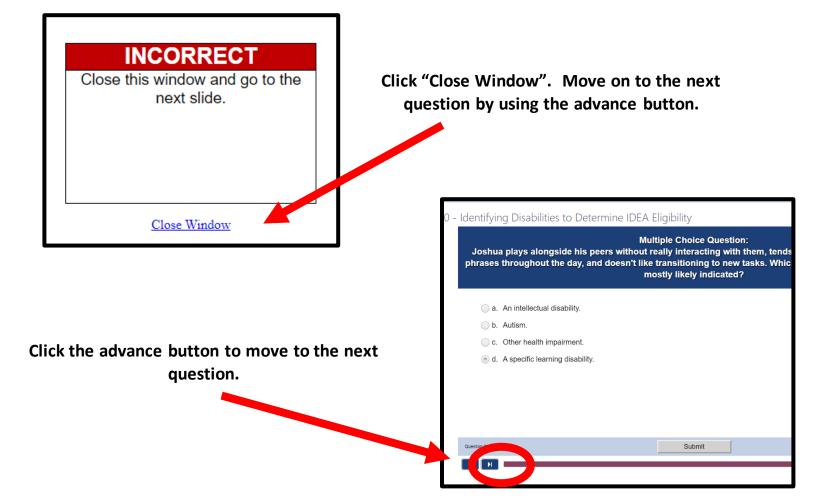
Tip SheetFinal Assessment

In each course there will be a final assessment to complete.

Answer each question individually and hit submit



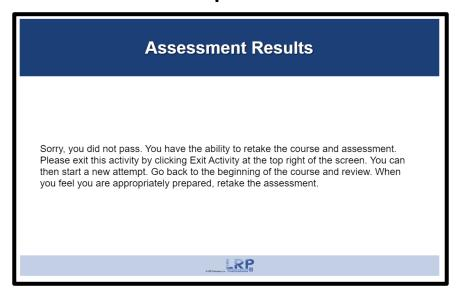
A window appears to inform us if we got this question correct or incorrect



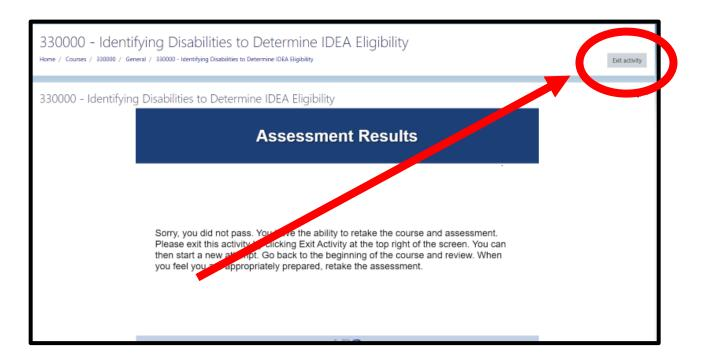


Tip Sheet Final Assessment

Repeat this process until we reach the assessment results. This would inform us if we passed or failed.



Be sure you hit **EXIT ACTIVITY** after finishing your final assessment. This will record your score even if you passed or failed.



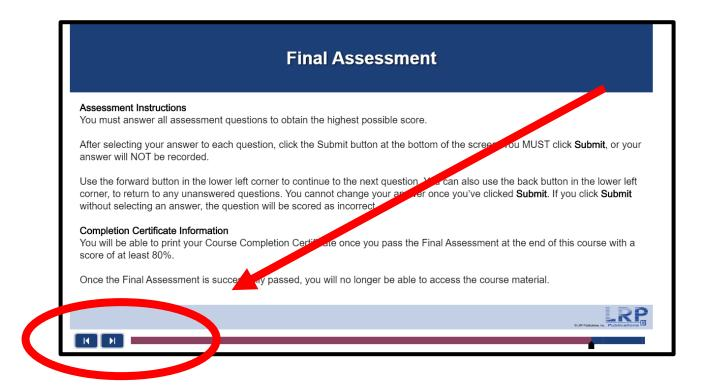
If you did not score an 80% or better, you will have to re-take the assessment. If you forgot to click exit activity, you will have to re-take the assessment.



Tip Sheet Final Assessment

If you did not pass, you may re-take the final assessment. Re-enter the course and use the advance button in the lower left-hand corner of the slide player.

Move forward to the final assessment.



<u>If you passed</u> the final assessment and clicked EXIT ACTIVITY properly, you will be brought back to the screen with an active link for the certificate

