#### Montana Board of Public Education Executive Summary

**Date:** May 11-12 2023

Presentation	2022-2023 Annual Accreditation Deviation Analysis
Presenter	Ellery Bresler; Crystal Andrews
Position Title	Accreditation Specialist; Director of Accreditation, EPPs, and Licensure
Overview	This presentation provides the Board of Public Education an analysis of deviations accredited schools received for 2022-2023.
Requested Decision(s)	Informational Only
Related Issue(s)	None
Recommendation(s)	None





# 2022-2023 ANNUAL MONTANA ACCREDITATION DEVIATION ANALYSIS

Ellery Bresler Accreditation Specialist



#### ACCREDITATION STATUS HISTORY

- 2018-2019 School Year: Combination of assurance standards and student performance standards as outlined in ARM 10.55.605 and 10.55.606.
- 2019-2020 School Year: Combination of assurance standards and student performance standards as outlined in ARM 10.55.605 and 10.55.606.
- 2020-2021 School Year: Assurance standards only. Schools could maintain their 2019-2020 accreditation status or improve using 2020-2021 assurance standards.
- 2021-2022 School Year: Schools maintained their 2020-2021 accreditation status.



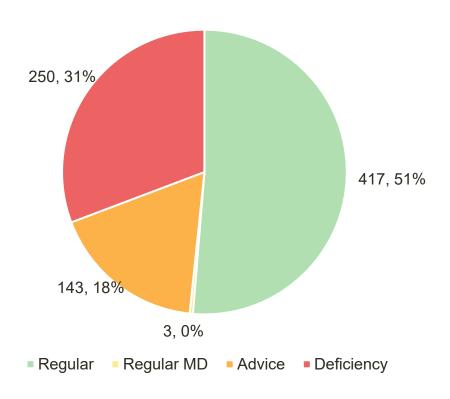
#### ACCREDITATION STATUS FOR 2022-2023

- At the request of Montana State Superintendent Elsie Arntzen, the Board of Public Education (BPE) gave its approval to restart the number of consecutive years for deviations, utilize the Student Performance Assessment Results from 2022, and continue to use the ARP-ESSER district plan in place of the CSIP.
- 2022-2023 School Year: Combination of assurance standards and student performance standards as outlined in ARM 10.55.605 and 10.55.606.
- 42 Schools (5%) had an Accreditation Status that was better than if the consecutive years had not been restarted.



### ACCREDITATION STATUS FOR 2022-2023

#### 2022 2023 Accreditation Status





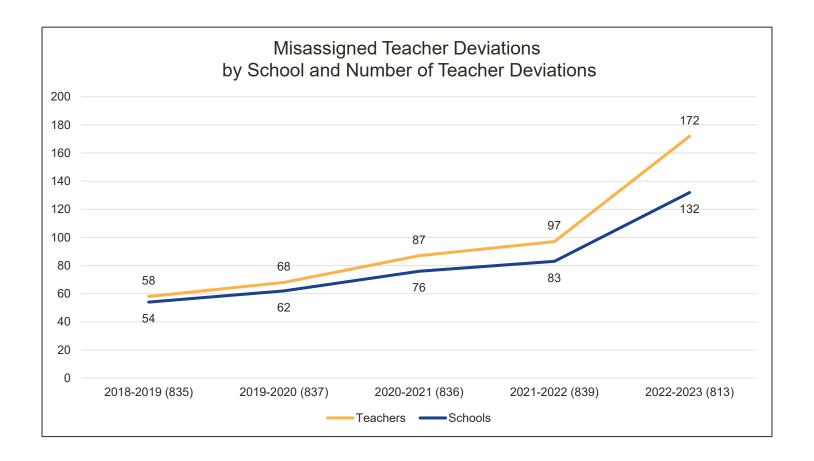
(813 Accredited Schools)

## MISASSIGNED TEACHERS

- Misassigned teacher means a licensed educator teaching outside their endorsed teaching area and/or level (elementary K-8 and secondary 5-12).
- A misassigned teacher may teach at multiple schools within the same school system, but Accreditation is by school not system. Counted as a separate misassigned teacher for each school they teach at.
- The TEAMS licensure snapshot was taken December 1, 2022. Some teachers may have added an endorsement, internship, or Class 5 to their license after this date.
- 132 of 839 schools (16%) had a misassigned teacher deviation for school year 2022-2023.
- 172 misassigned teacher deviations as of December 1, 2022.

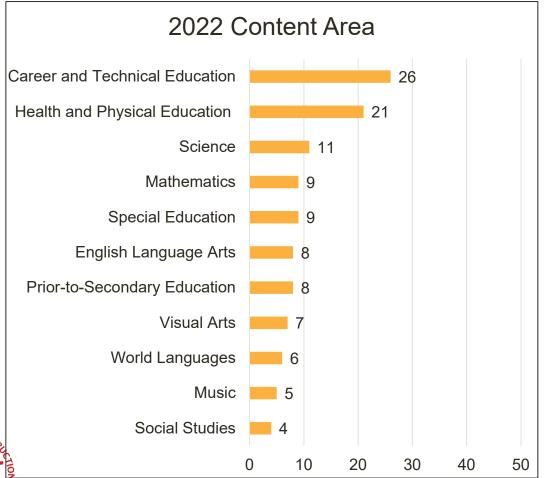


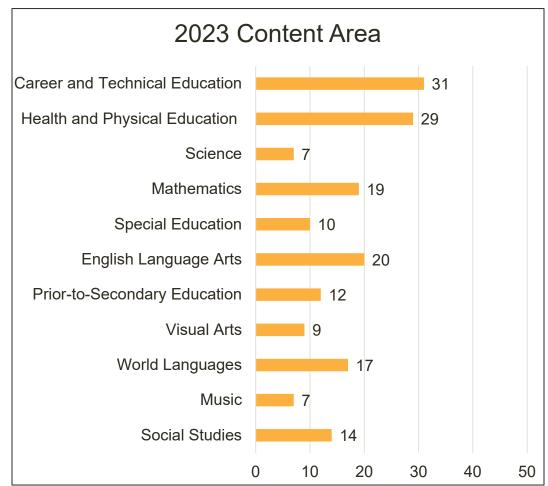
## MISASSIGNED TEACHERS





#### MISASSIGNED TEACHERS BY CONTENT AREA

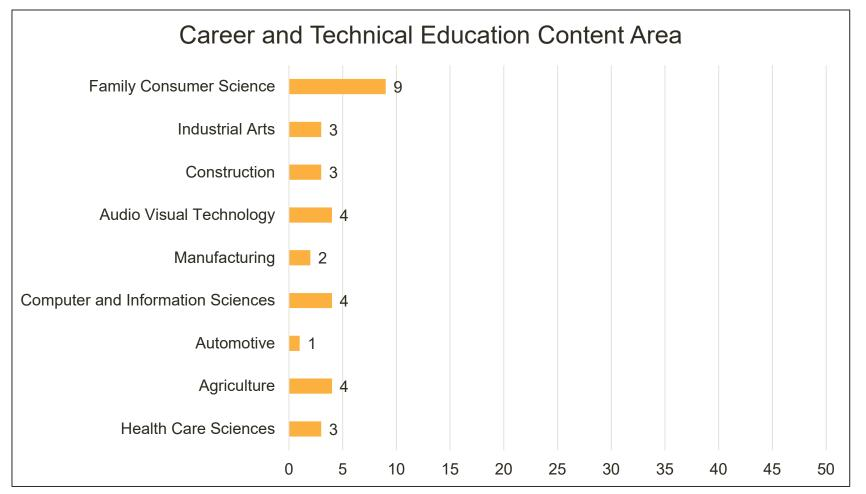






(A misassigned teacher may teach multiple content areas)

#### MISASSIGNED TEACHERS BY CONTENT AREA



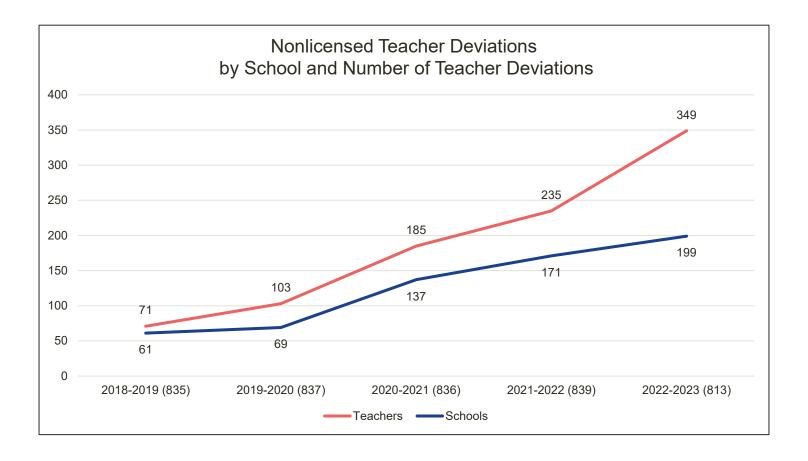


### NONLICENSED TEACHERS

- A nonlicensed teacher may teach at multiple schools within the same school system. Counted as a separate nonlicensed teacher for each school they teach at.
- A teacher is considered nonlicensed if:
  - The teacher has not applied for a license
  - The teacher has applied for a license, but it was not issued by December 1, 2022
  - The teacher's license expired, but was not renewed by December 1, 2022
- The TEAMS snapshot was taken December 1, 2022. Some teachers may become licensed after this date.
- 199 of 813 schools (24%) had a nonlicensed teacher deviation for school year 2022-2023.
- 349 nonlicensed teacher deviations as of December 1, 2022.

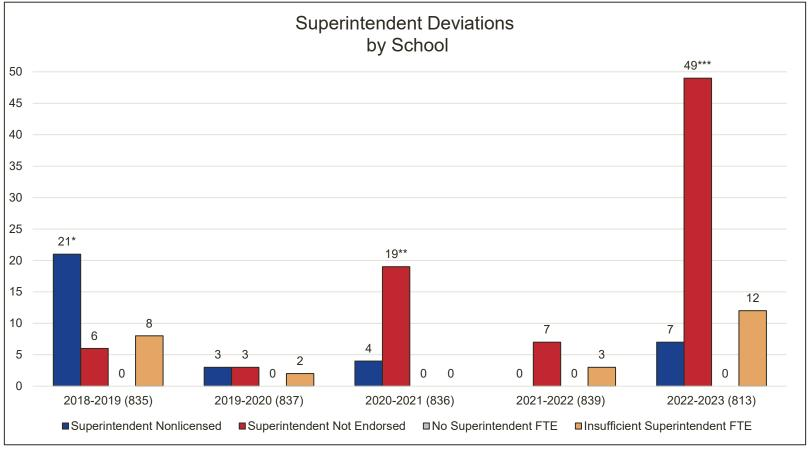


## NONLICENSED TEACHERS





## SUPERINTENDENT DEVIATIONS





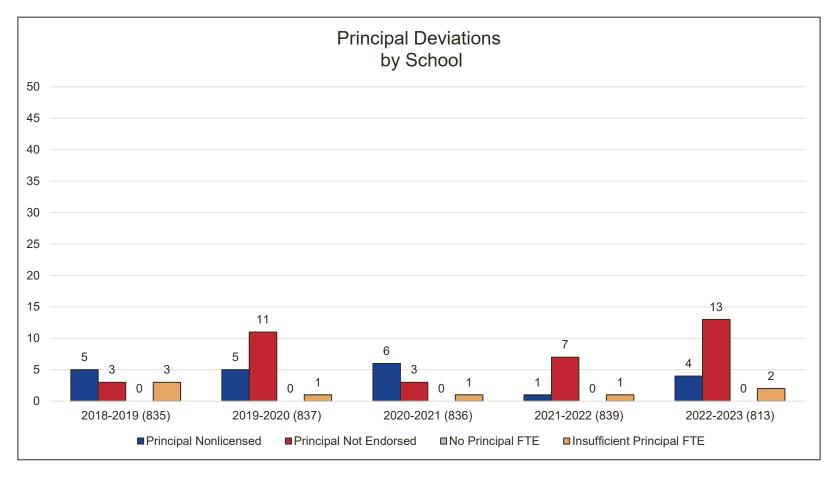
\*2018-2019 Superintendent Nonlicensed deviation was 3 Superintendents serving 21 schools.

\*\*\*2022-2023 Superintendent Not Endorsed is 12 Superintendents serving 49 schools.



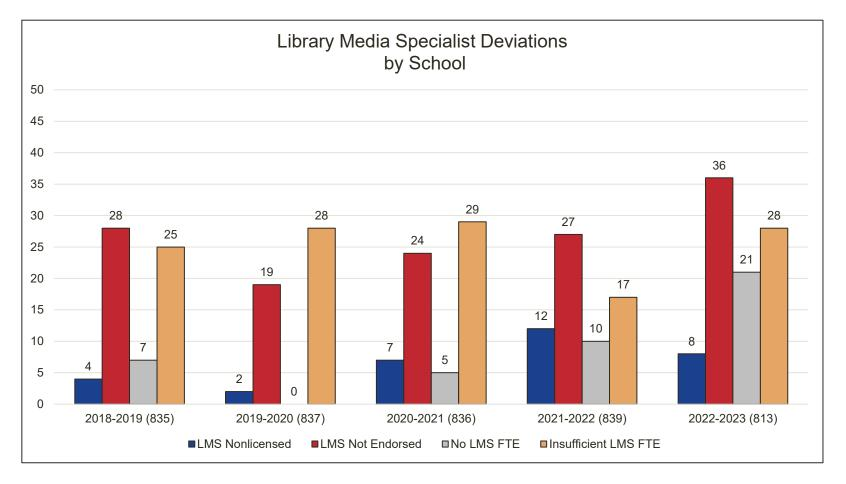
<sup>\*\*2020-2021</sup> Superintendent Not Endorsed is 4 Superintendents serving 19 schools.

## PRINCIPAL DEVIATIONS



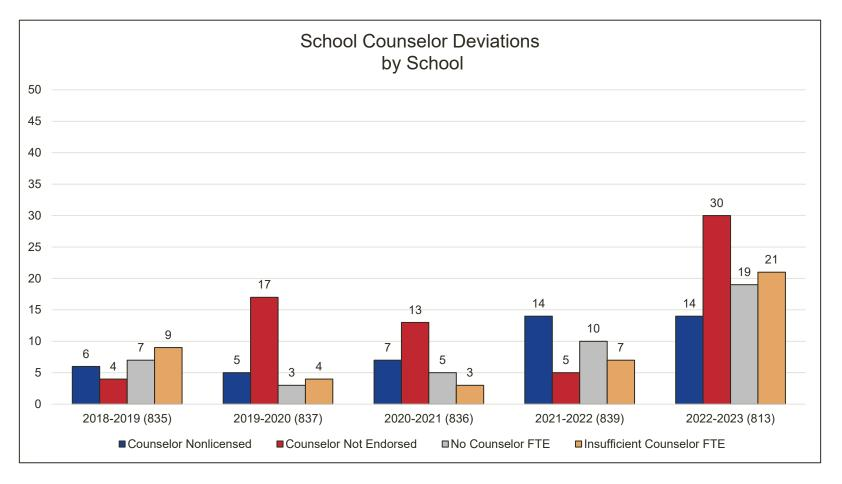


### LIBRARY MEDIA SPECIALIST DEVIATIONS





## SCHOOL COUNSELOR DEVIATIONS





## Questions?





